# National Average View 2019-2020

Which best describes your status at this institution?				
	National Average 2019- 2020	Dynamic Project Segment 2019-2020		
First-year student	96.93%	81.38%		
Transfer student	3.07%	18.62%		
Total Respondents	2511	145		

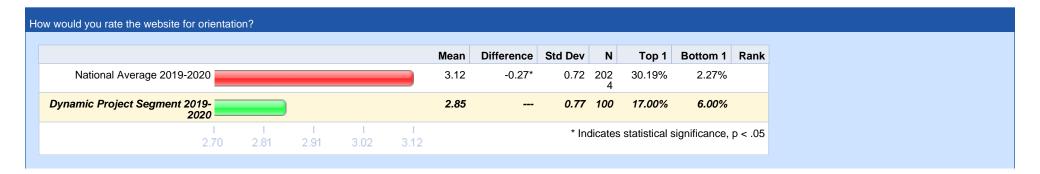
Did you attend any type of oried	you attend any type of orientation or program for new students at your current college or university?				
	National Average 2019-2020	Dynamic Project Segment 2019-2020			
Yes	96.54%	88.28%			
No	3.46%	11.72%			
Total Respondents	2511	145			

nat prevented you from attend	ing orientation? (Check all tha	at apply)
	National Average 2019- 2020	Dynamic Project Segment 2019-2020
Did not know about orientation	12.00%	25.00%
Did not have enough time	18.67%	25.00%
Had to work	21.33%	6.25%
Scheduling conflict/Previous obligation	21.33%	12.50%
Did not think it would be worthwhile	20.00%	37.50%
Other (please specify)	33.33%	18.75%
Total Respondents	75	16

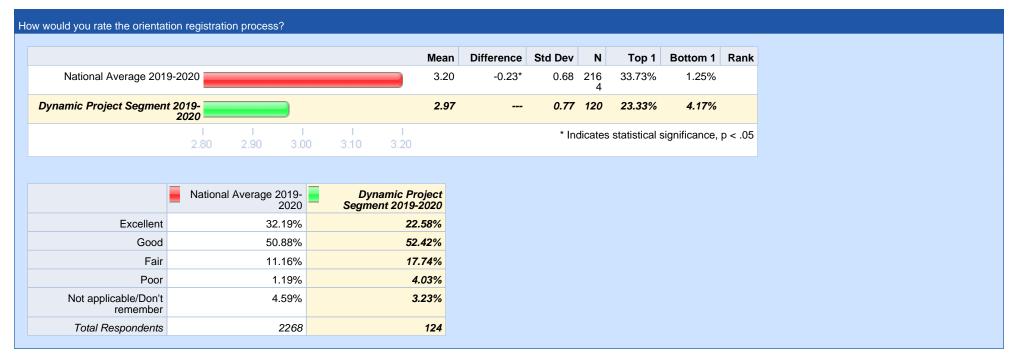
Which type of orientation best describes the orientation that you attended?

	National Average 2019- 2020	Dynamic Project Segment 2019-2020
Half day orientation	5.72%	18.55%
One day orientation	19.66%	29.03%
Multiple day orientation, but no overnight stay	16.23%	20.97%
Multiple day orientation with an overnight stay	57.48%	28.23%
Online orientation	0.13%	0.81%
Other (please explain)	0.79%	2.42%
Total Respondents	2274	124

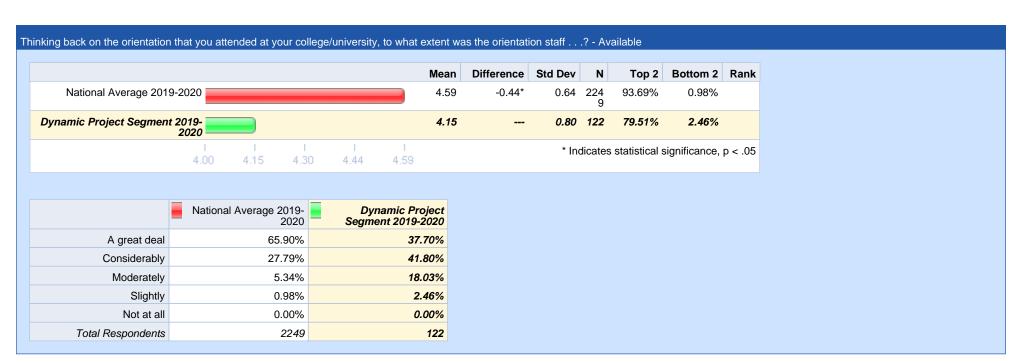
#### At what approximate point did you attend orientation? National Average 2019-Dynamic Project Segment 2019-2020 2020 The spring before the start of this semester/quarter 6.21% 38.71% The summer before the start of this 19.35% 51.76% semester/quarter Immediately prior to the start of this 37.90% 40.58% semester/quarter Don't remember 1.45% 4.03% Total Respondents 2272 124

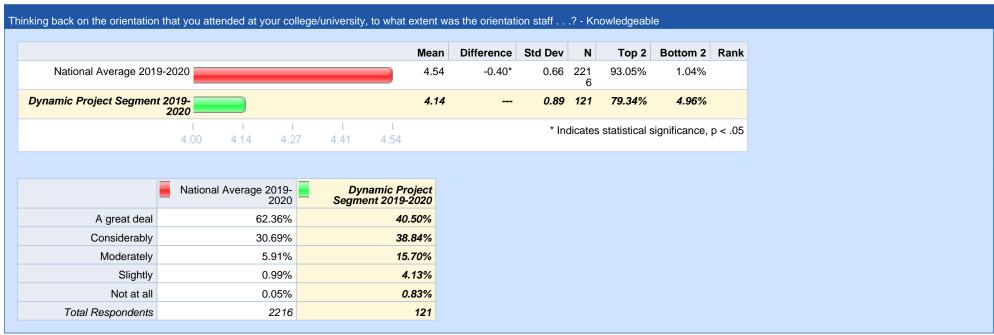


	National Average 2019- 2020	Dynamic Project Segment 2019-2020
Excellent	26.90%	13.71%
Good	47.64%	45.97%
Fair	12.55%	16.13%
Poor	2.03%	4.84%
Not applicable/Don't remember	10.88%	19.35%
Total Respondents	2271	124

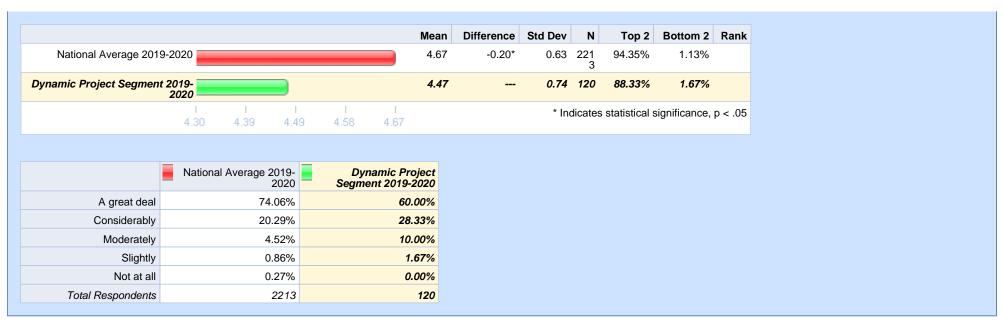


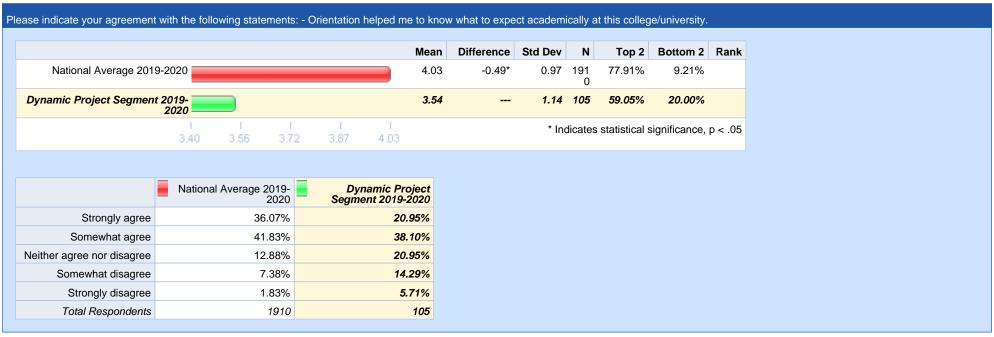
The modified y	How would you rate the length of orientation?				
		National Average 2019- 2020	Dynamic Project Segment 2019-2020		
	Too long	44.70%	25.81%		
	Just right	50.11%	63.71%		
	Too short	3.48%	2.42%		
No	ot applicable/Don't remember	1.72%	8.06%		
Т	otal Respondents	2273	124		



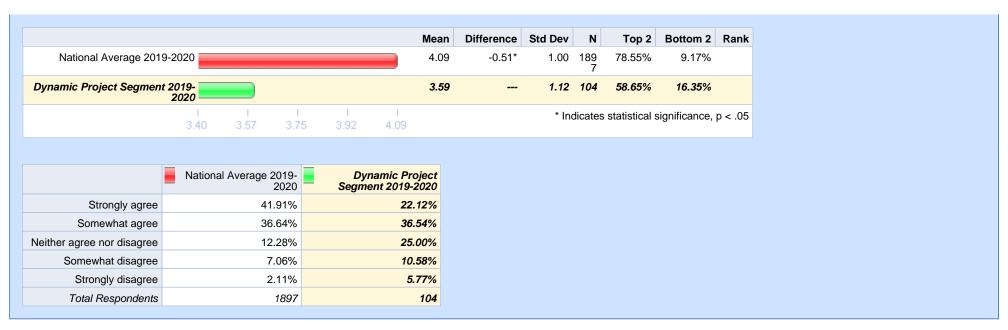


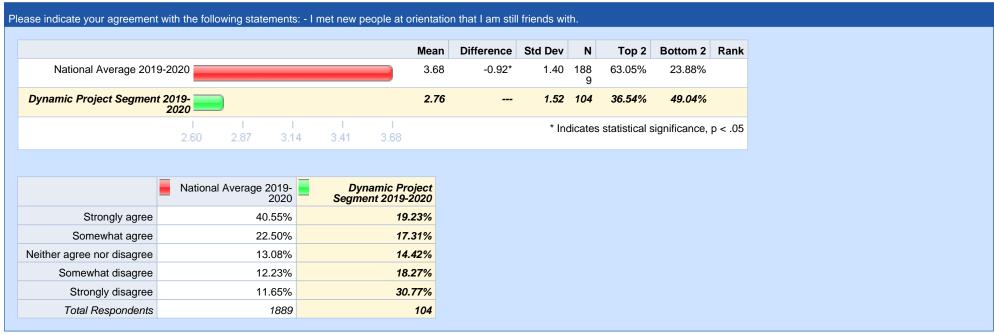
Thinking back on the orientation that you attended at your college/university, to what extent was the orientation staff . . .? - Courteous



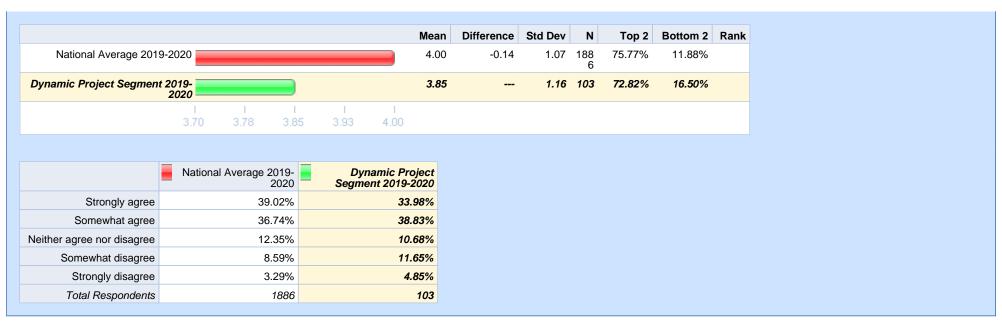


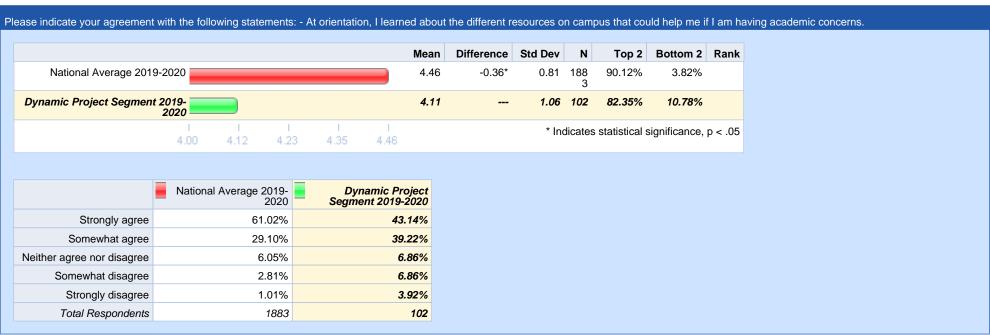
Please indicate your agreement with the following statements: - Orientation helped me to know what to expect socially at this college/university.



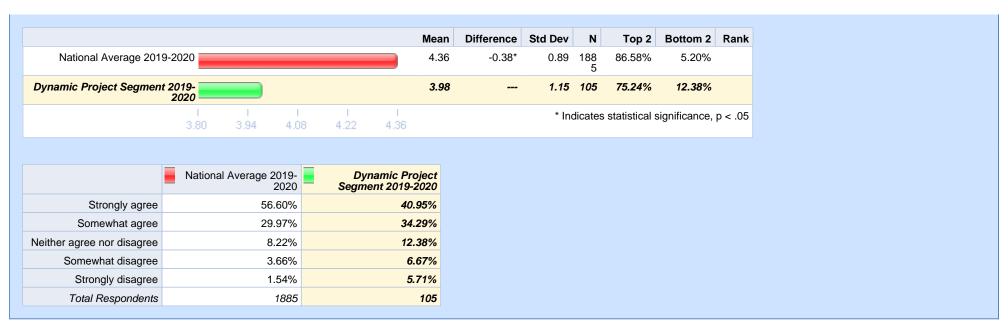


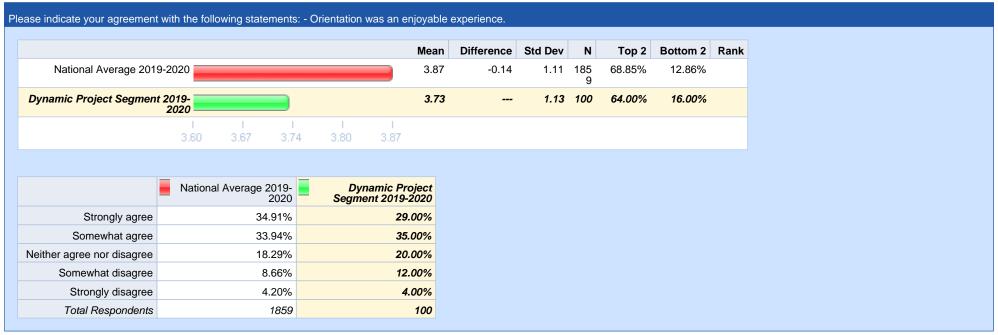
Please indicate your agreement with the following statements: - At orientation, I learned about the different clubs and organizations that I could join.



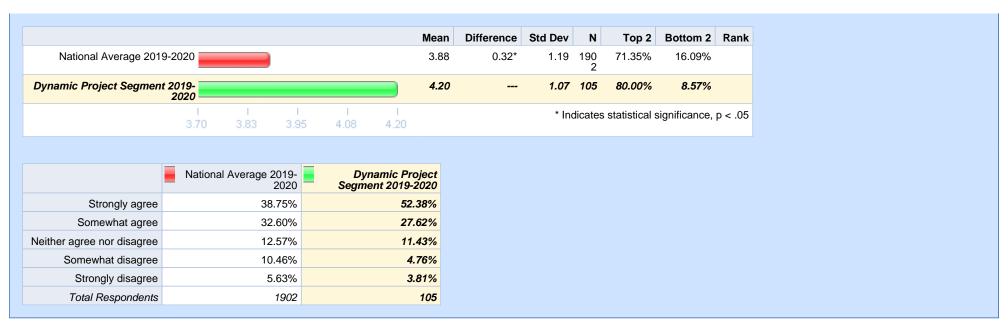


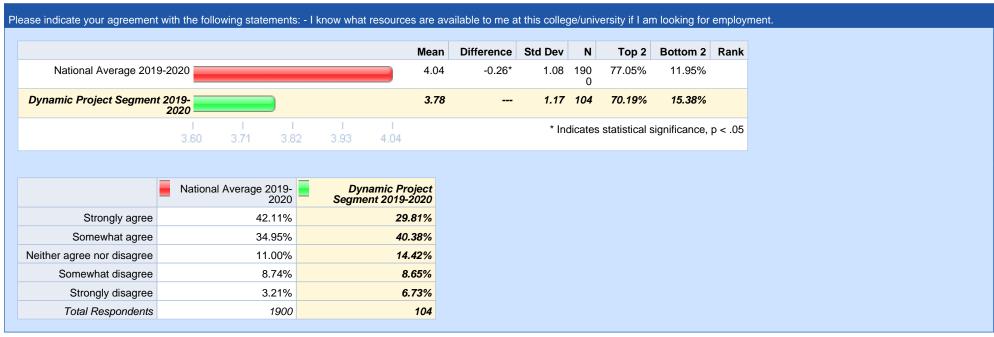
Please indicate your agreement with the following statements: - At orientation, I learned about the different resources on campus that could help me if I am having problems adjusting to this institution.



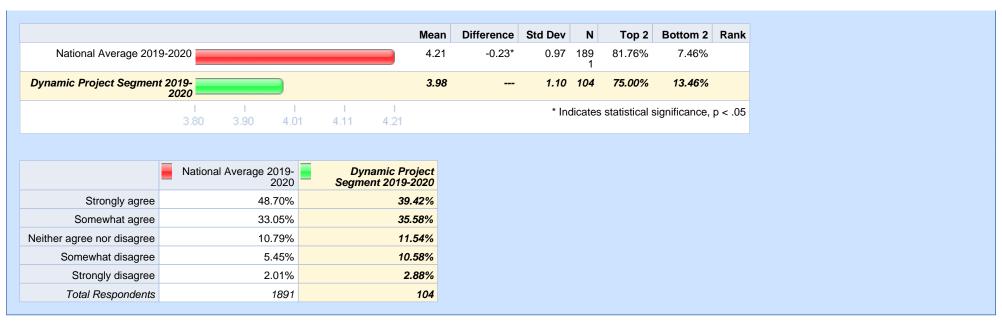


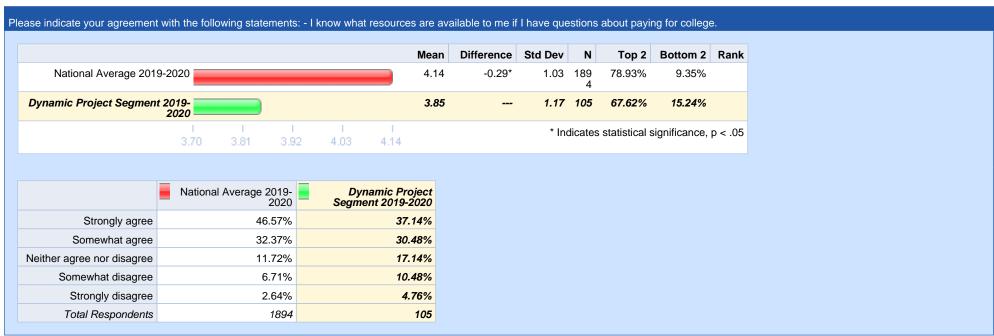
Please indicate your agreement with the following statements: - I have a clear understanding of how to register for classes at this college/university.



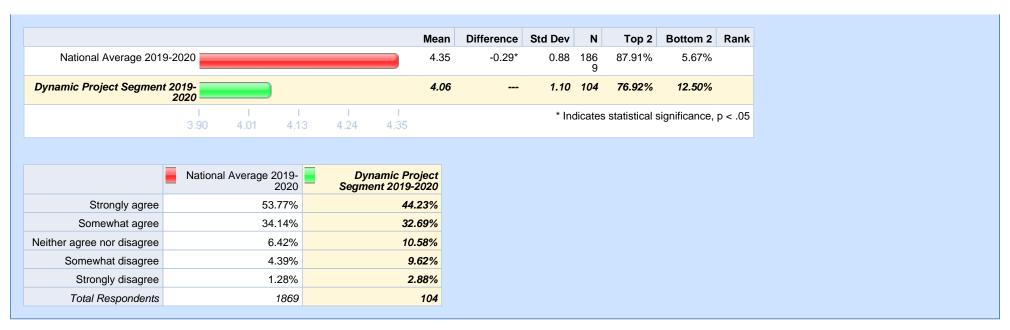


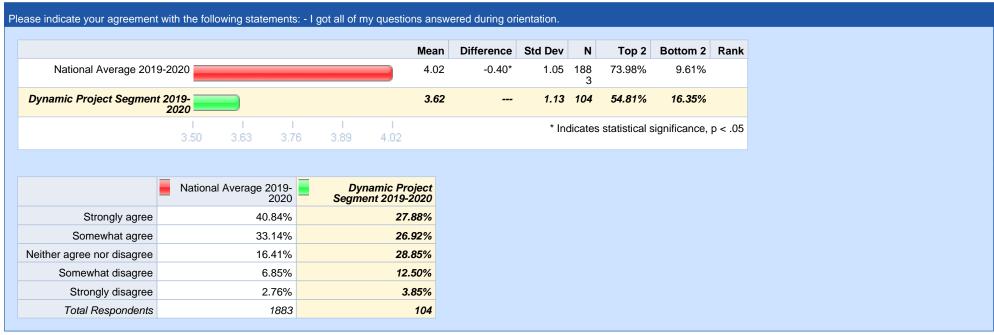
Please indicate your agreement with the following statements: - I know what resources are available to me at this college/university if I have questions about housing.



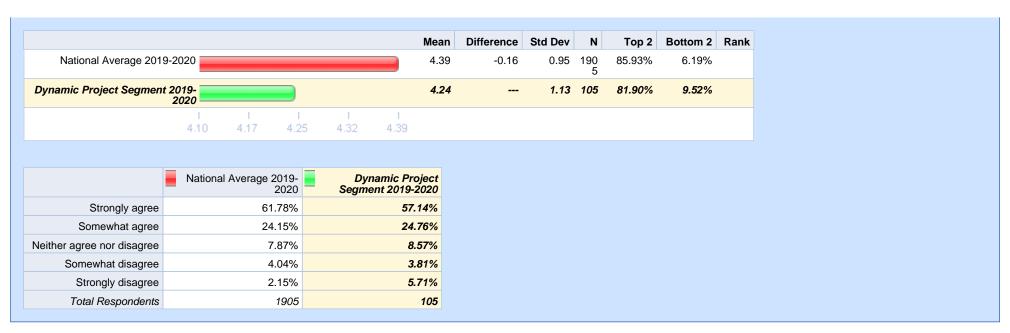


Please indicate your agreement with the following statements: - I know where all the important buildings are on campus.



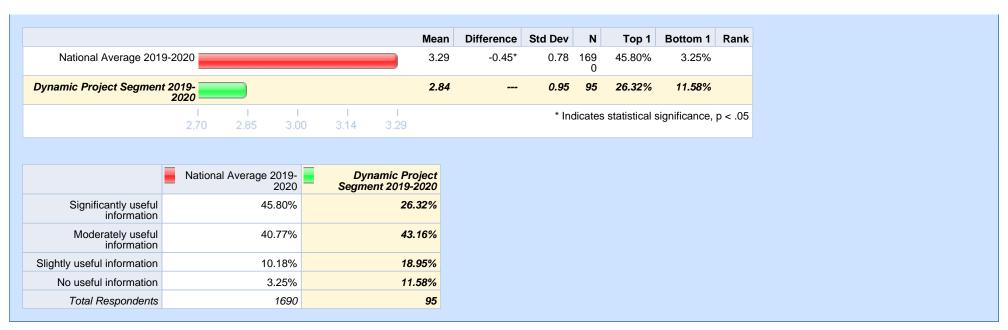


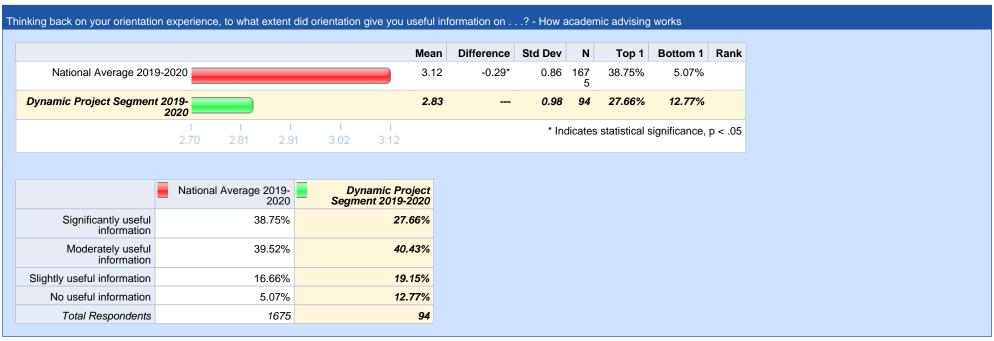
Please indicate your agreement with the following statements: - I know at least one person (faculty or staff) at this college/university that I can turn to if I have questions or concerns.



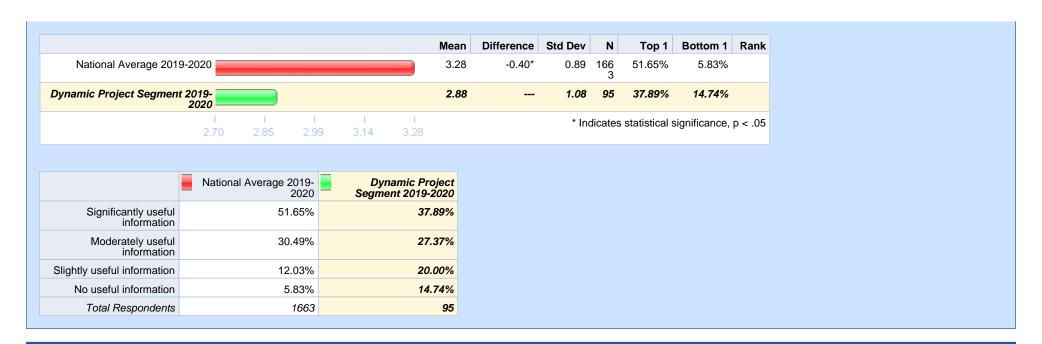


Thinking back on your orientation experience, to what extent did orientation give you useful information on ...? - Academic requirements

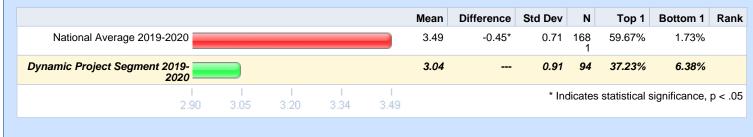




Thinking back on your orientation experience, to what extent did orientation give you useful information on . . .? - How to find information like the online schedule of courses

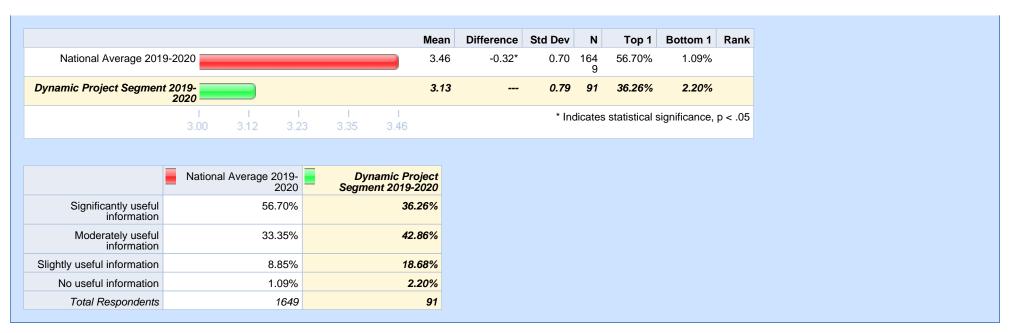


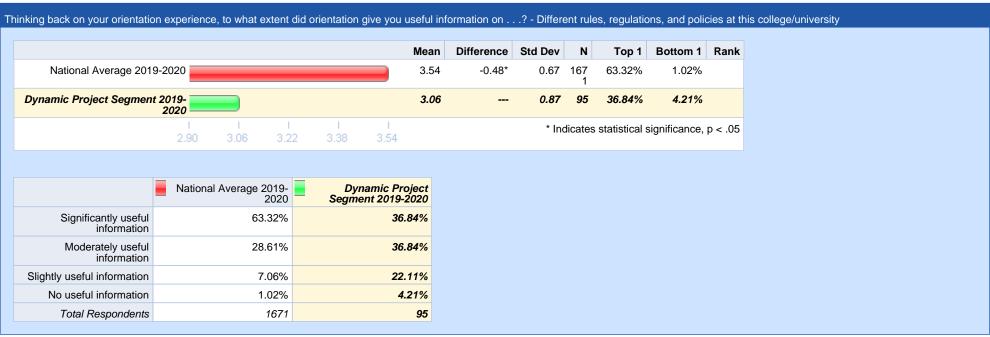
Thinking back on your orientation experience, to what extent did orientation give you useful information on . . .? - Campus support services to keep you physically and mentally fit (health, wellness, and counseling services)



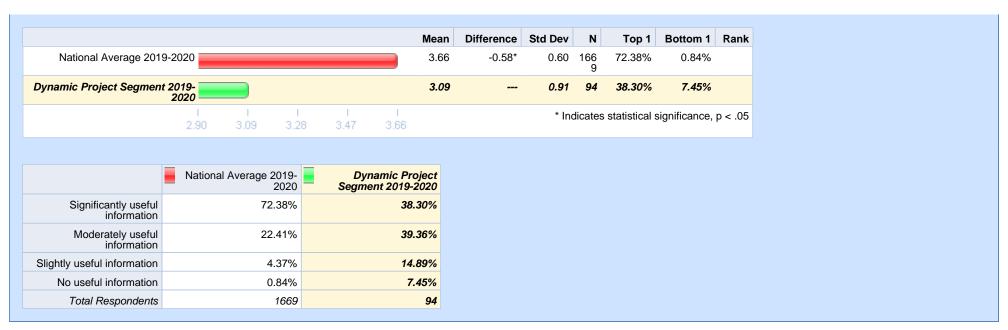
	National Average 2019- 2020	Dynamic Project Segment 2019-2020
Significantly useful information	59.67%	37.23%
Moderately useful information	31.41%	36.17%
Slightly useful information	7.20%	20.21%
No useful information	1.73%	6.38%
Total Respondents	1681	94

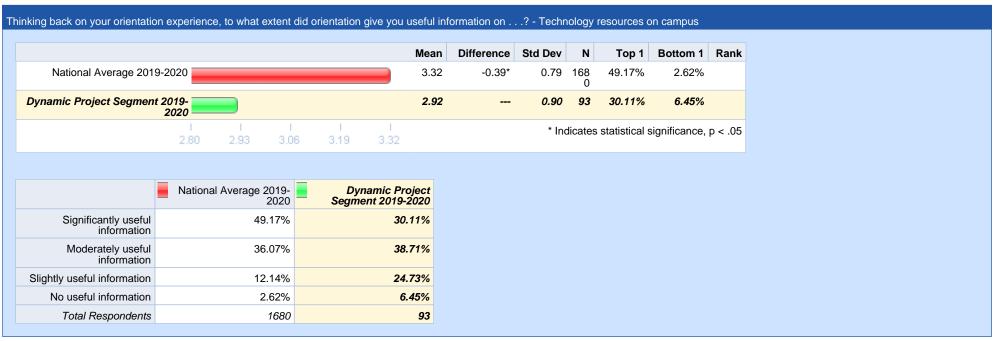
Thinking back on your orientation experience, to what extent did orientation give you useful information on . . .? - Campus activities and programs



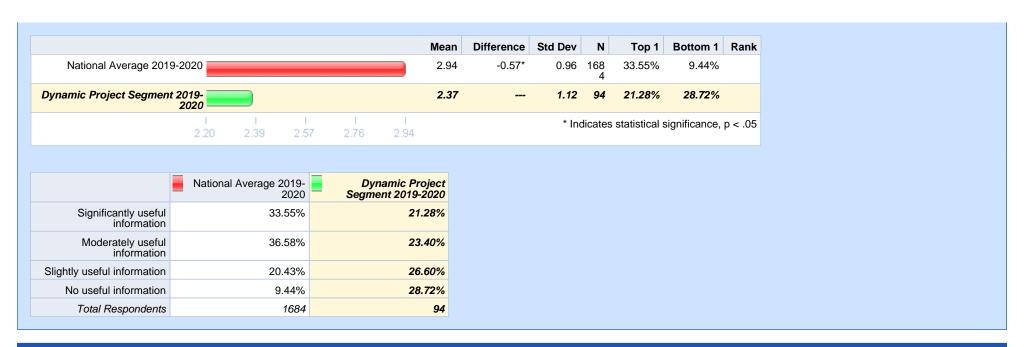


Thinking back on your orientation experience, to what extent did orientation give you useful information on . . .? - Safety and security on campus





Thinking back on your orientation experience, to what extent did orientation give you useful information on ...? - How to manage your time effectively



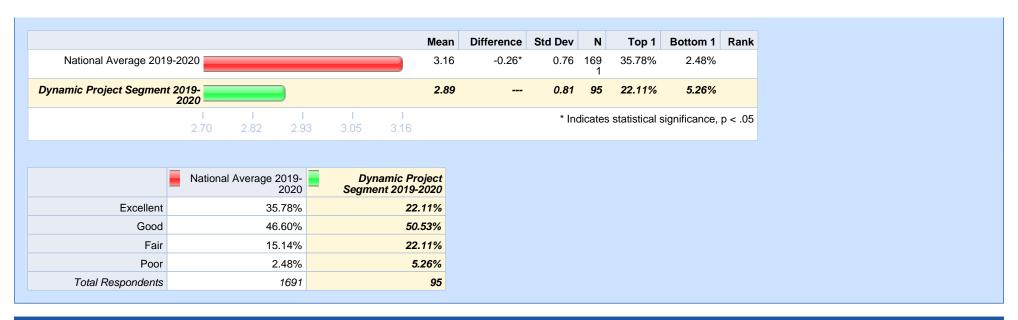
#### Please indicate your level of agreement with the following statement:

#### Orientation helped me feel connected to this college/university.



	National Average 2019- 2020	Dynamic Project Segment 2019-2020
Strongly agree	37.09%	16.84%
Somewhat agree	42.47%	47.37%
Neither agree nor disagree	13.11%	17.89%
Somewhat disagree	5.49%	13.68%
Strongly disagree	1.83%	4.21%
Total Respondents	1693	95

Overall, how would you rate the orientation program?

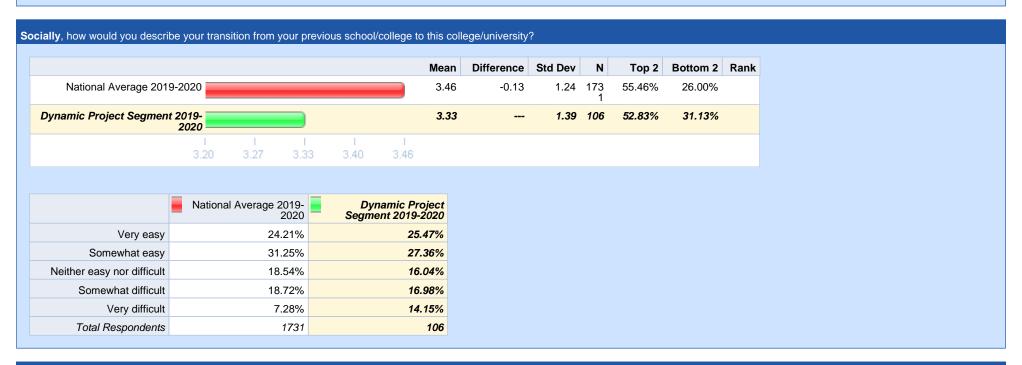


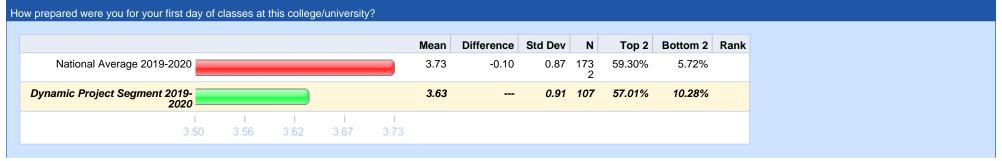






National Average 2019- 2020	Dynamic Project Segment 2019-2020
24.44%	29.91%
41.02%	31.78%
18.66%	16.82%
13.58%	16.82%
2.31%	4.67%
1731	107
	2020 24.44% 41.02% 18.66% 13.58% 2.31%





National Average 2019- 2020	Dynamic Project Segment 2019-2020
20.38%	16.82%
38.91%	40.19%
34.99%	32.71%
4.68%	9.35%
1.04%	0.93%
1732	107
	2020 20.38% 38.91% 34.99% 4.68% 1.04%

# When you started at this university, how did the difficulty of university coursework compare to the expectations you had prior to starting university?

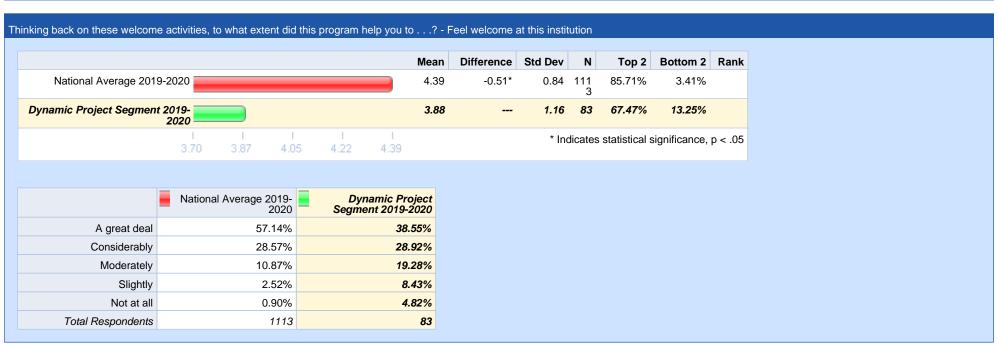
				Mean	Difference	Std Dev	N	Top 2	Bottom 2	Rank
National Average 2019-2020				3.50	-0.06	0.95	168 2	47.50%	12.13%	
Dynamic Project Segment 2019- 2020				3.44		1.01	104	46.15%	14.42%	
1 3.30	1 3.35	1 3.40	1 3.50							

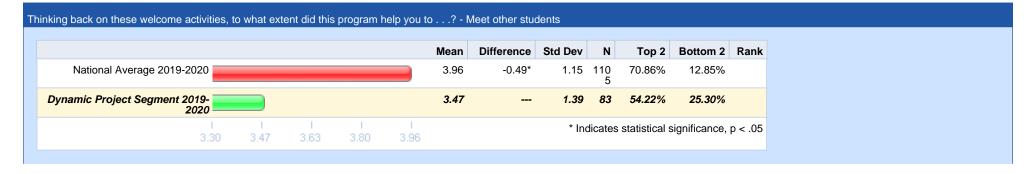
	National Average 2019- 2020	Dynamic Project Segment 2019-2020
I expected it to be much more difficult.	16.28%	15.89%
I expected it to be somewhat more difficult.	29.85%	28.97%
The difficulty of coursework matched my expectations.	39.20%	38.32%
I expected it to be somewhat less difficult.	9.93%	10.28%
I expected it to be much less difficult.	1.85%	3.74%
I had no expectations.	2.89%	2.80%
Total Respondents	1732	107

## Is there anything that could have helped with your transition to this college/university that you would like us to know about?

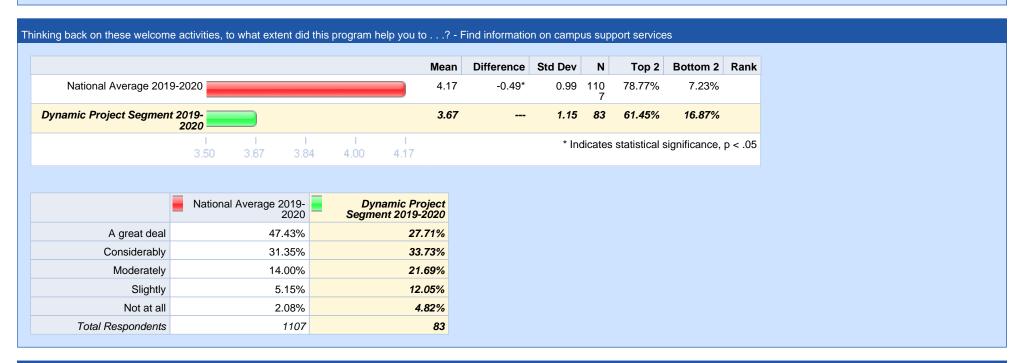
	National Average 2019- 2020	Dynamic Project Segment 2019-2020
	100.00%	100.00%
Total Respondents	1017	55

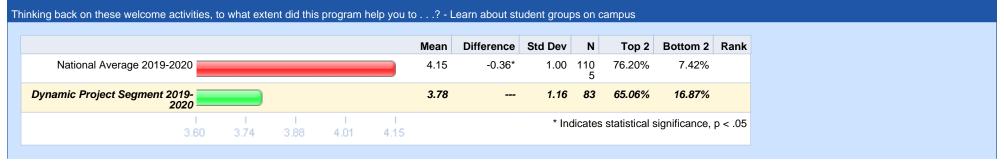
Did you participate in any new s	student welcome activities imme	diately before the start of thi
	National Average 2019- 2020	Dynamic Project Segment 2019-2020
Yes	67.91%	81.65%
No	32.09%	18.35%
Total Respondents	1739	109



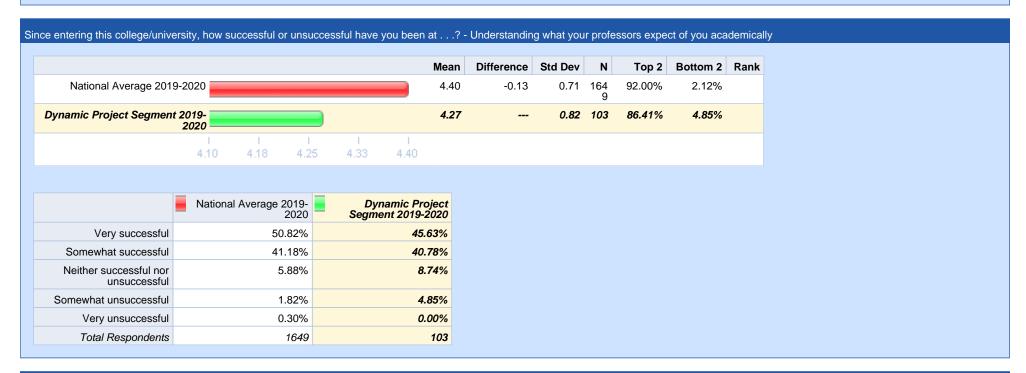


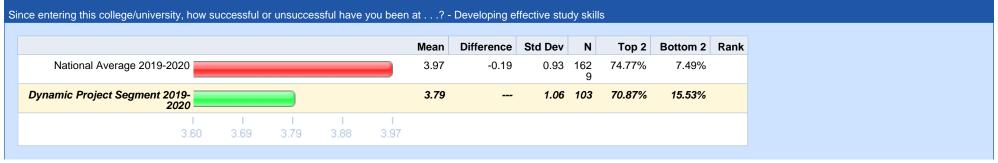
	National Average 2019- 2020	Dynamic Project Segment 2019-2020
A great deal	42.62%	31.33%
Considerably	28.24%	22.89%
Moderately	16.29%	20.48%
Slightly	8.42%	12.05%
Not at all	4.43%	13.25%
Total Respondents	1105	83



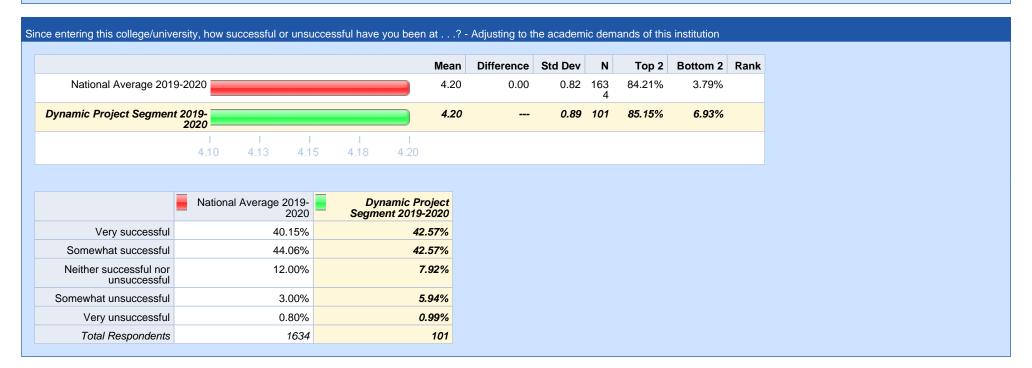


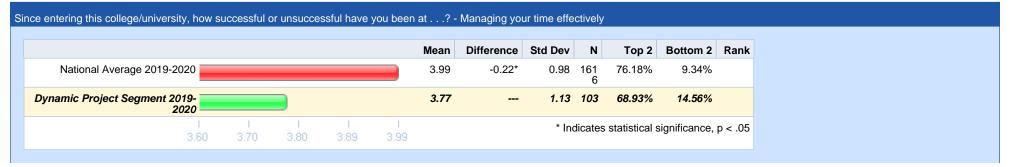
	National Average 2019- 2020	Dynamic Project Segment 2019-2020
A great deal	47.69%	33.73%
Considerably	28.51%	31.33%
Moderately	16.38%	18.07%
Slightly	5.70%	13.25%
Not at all	1.72%	3.61%
Total Respondents	1105	83





	National Average 2019- 2020	Dynamic Project Segment 2019-2020
Very successful	31.55%	26.21%
Somewhat successful	43.22%	44.66%
Neither successful nor unsuccessful	17.74%	13.59%
Somewhat unsuccessful	5.95%	12.62%
Very unsuccessful	1.53%	2.91%
Total Respondents	1629	103

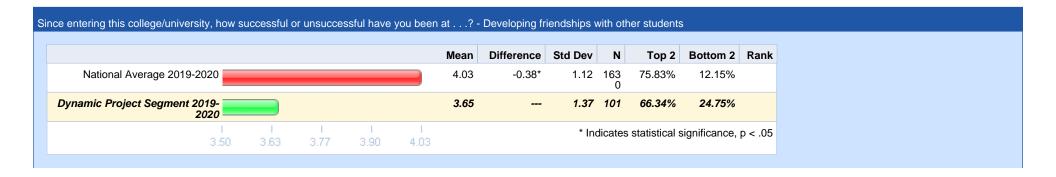




	National Average 2019- 2020	Dynamic Project Segment 2019-2020
Very successful	33.91%	28.16%
Somewhat successful	42.26%	40.78%
Neither successful nor unsuccessful	14.48%	16.50%
Somewhat unsuccessful	7.18%	8.74%
Very unsuccessful	2.17%	5.83%
Total Respondents	1616	103

1624

#### Since entering this college/university, how successful or unsuccessful have you been at ...? - Adjusting to the social aspects of this institution Difference Std Dev Bottom 2 Rank Mean Top 2 National Average 2019-2020 3.96 -0.30\* 162 74.63% 11.33% 1.06 Dynamic Project Segment 2019-3.66 1.24 101 66.34% 17.82% \* Indicates statistical significance, p < .05 3.96 National Average 2019-Dynamic Project 2020 Segment 2019-2020 Very successful 36.51% 27.72% Somewhat successful 38.12% 38.61% Neither successful nor 14.04% 15.84% unsuccessful Somewhat unsuccessful 8.00% 7.92% Very unsuccessful 3.33% 9.90%



101

Total Respondents

	National Average 2019- 2020	Dynamic Project Segment 2019-2020
Very successful	43.99%	34.65%
Somewhat successful	31.84%	31.68%
Neither successful nor unsuccessful	12.02%	8.91%
Somewhat unsuccessful	7.98%	13.86%
Very unsuccessful	4.17%	10.89%
Total Respondents	1630	101

#### Since entering this college/university, how successful or unsuccessful have you been at . . .? - Using different student services



	National Average 2019- 2020	Dynamic Project Segment 2019-2020
Very successful	29.58%	17.65%
Somewhat successful	37.72%	37.25%
Neither successful nor unsuccessful	25.23%	31.37%
Somewhat unsuccessful	5.76%	7.84%
Very unsuccessful	1.71%	5.88%
Total Respondents	1633	102

Please indicate the number of classes in which you are experiencing academic difficulty:

	National Average 2019- 2020	Dynamic Project Segment 2019-2020
0	27.64%	22.33%
1	32.69%	33.98%
2	26.25%	34.95%
3	6.93%	5.83%
4	3.16%	0.97%
5+	3.34%	1.94%
Total Respondents	1646	103

Since entering this college/university have you . . .? - Taken a college course or seminar specifically designed to help students adjust to college (such as a first year seminar or an extended orientation course)?

	National Average 2019- 2020	Dynamic Project Segment 2019-2020
Yes	51.71%	20.59%
No	43.35%	74.51%
Not applicable	4.95%	4.90%
Total Respondents	1638	102

Since entering this college/university have you . . .? - Enrolled in a formal program where a group of students take two or more courses together?

	National Average 2019- 2020	Dynamic Project Segment 2019-2020
Yes	18.43%	5.88%
No	70.48%	87.25%
Not applicable	11.08%	6.86%
Total Respondents	1633	102

#### - Are you a member of at least one student club or organization this semester/quarter?

	National Average 2019- 2020	Dynamic Project Segment 2019-2020
Yes	60.82%	55.88%
No	34.21%	44.12%
Not applicable	4.97%	0.00%
Total Respondents	1631	102

#### - Are you involved in at least one intramural group, club sport, or organized fitness activity on campus this semester/quarter?

	National Average 2019- 2020	Dynamic Project Segment 2019-2020
Yes	27.89%	33.01%
No	66.73%	66.99%
Not applicable	5.38%	0.00%
Total Respondents	1635	103

## - Are you a member of an intercollegiate athletic team?

	National Average 2019- 2020	Dynamic Project Segment 2019-2020
Yes	10.40%	6.80%
No	82.87%	92.23%
Not applicable	6.73%	0.97%
Total Respondents	1635	103

## - Are you a member of a Greek organization?

	National Average 2019- 2020	Dynamic Project Segment 2019-2020
Yes	3.86%	18.00%
No	86.52%	82.00%
Not applicable	9.62%	0.00%
Total Respondents	1632	100

## What is your current enrollment status?

	National Average 2019- 2020	
Full time	98.16%	100.00%
Less than full time	1.84%	0.00%
Total Respondents	1629	101

In which subject area is your major?

	_	_
	National Average 2019- 2020	Dynamic Project Segment 2019-2020
Business	13.53%	9.80%
Computer Science	1.84%	7.84%
Education	9.38%	8.82%
Engineering	1.90%	8.82%
Health Sciences	13.73%	10.78%
Interdisciplinary	0.34%	0.00%
Liberal Arts/Humanities	5.51%	5.88%
Mathematics	8.91%	0.98%
Physical Sciences	2.79%	4.90%
Social Sciences	3.13%	6.86%
Technology	0.07%	0.98%
Visual and Performing Arts	1.56%	1.96%
I have more than one major.	1.90%	6.86%
Undecided	7.21%	2.94%
Other (please specify)	12.10%	20.59%
Not applicable/I do not have a major.	1.63%	1.96%
Total Respondents	1471	102

Where do you currently live	?
-----------------------------	---

	_	_
	National Average 2019- 2020	Dynamic Project Segment 2019-2020
On campus (e.g., residence hall, apartment, family housing)	81.57%	64.71%
On campus, in fraternity or sorority housing	1.28%	15.69%
Off campus, in fraternity or sorority housing	0.06%	0.98%
Off campus, alone or with friends/roommates	1.77%	6.86%
Off campus, with my parent(s)/guardian(s)	14.40%	6.86%
Off campus, with my spouse/partner/children	0.49%	2.94%
I am currently studying abroad.	0.06%	0.00%
Other (please specify)	0.37%	1.96%
Total Respondents	1639	102

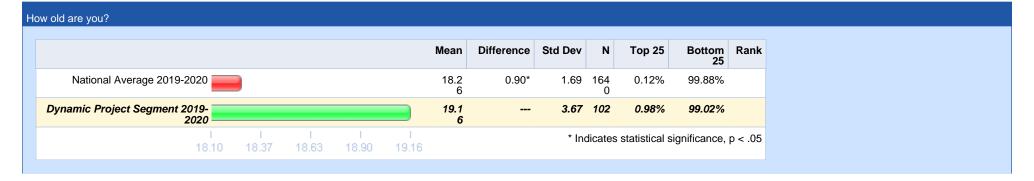
With which categories do you ic	lentify? (Select all that apply)	
	National Average 2019- 2020	Dynamic Project Segment 2019-2020
Genderqueer or Non- Binary	1.28%	1.94%
Man	27.71%	22.33%
Transgender	0.61%	0.97%
Woman	70.28%	71.84%
Prefer to Self-Describe:	0.55%	1.94%
Unsure	0.18%	0.00%
Prefer Not to Answer	0.79%	2.91%
Total Respondents	1642	103

W	ith which categories do you id	lentify? (Select all that apply)	
		National Average 2019- 2020	Dynamic Project Segment 2019-2020
	African-American or Black	6.78%	2.94%
	American Indian, Alaska Native, Indigenous, or First Nations	1.34%	0.98%
	Arab or Middle Eastern	0.79%	0.98%
	Asian or Asian American	7.75%	6.86%
	Hispanic or Latino/a	15.38%	6.86%
	Multiracial/Biracial	2.50%	2.94%
	Native Hawaiian or other Pacific Islander	0.55%	0.98%
	White or European American	75.95%	88.24%
	Prefer to self-describe:	0.73%	0.98%
	Prefer not to answer	1.89%	1.96%
	Total Respondents	1638	102

re you an international student	(holding a SEVIS visa group: F	F1, F2, J1, J2, BE, BP, B1, B
	_	_
	National Average 2019- 2020	Dynamic Project Segment 2019-2020
		_
Yes	2.87%	0.00%
No	97.13%	100.00%
Total Respondents	1636	102

ith which categories do you ide	entify? (Select all that apply)	
	N / 1 A 2040	
	National Average 2019- 2020	Dynamic Project Segment 2019-2020
Asexual	5.21%	2.91%
Bisexual or Pansexual	7.41%	11.65%
Gay or Lesbian	3.06%	2.91%
Heterosexual/Straight	77.51%	78.64%
Queer	1.35%	2.91%
Prefer to self-describe:	0.92%	2.91%
Unsure	2.21%	2.91%
Prefer not to answer	5.70%	2.91%
Total Respondents	1632	103

Have you ever been enlisted in	any branch of the US military	(active duty, veteran, national
	National Average 2019- 2020	Dynamic Project Segment 2019-2020
Yes	0.67%	0.99%
No	99.33%	99.01%
Total Respondents	1637	101



National Average 2019-2020  Younger than 18 0.00% 0.00% Younger than 16 0.18% 0.00% 17 4.57% 0.98% 18 78.60% 19 13.17% 25.49% 20 1.65% 3.92% 21 0.73% 22 0.37% 23 0.18% 0.00% 24 0.00% 25 0.12% 0.00% 26 0.00% 27 0.12% 0.00% 28 0.00% 20 0.00%
Younger than 16         0.00%         0.00%           16         0.18%         0.00%           17         4.57%         0.98%           18         78.60%         59.80%           19         13.17%         25.49%           20         1.65%         3.92%           21         0.73%         2.94%           22         0.37%         2.94%           23         0.18%         0.00%           24         0.00%         0.00%           25         0.12%         1.96%           26         0.00%         0.00%           27         0.12%         0.00%
16       0.18%       0.00         17       4.57%       0.98         18       78.60%       59.80         19       13.17%       25.49         20       1.65%       3.92         21       0.73%       2.94         22       0.37%       2.94         23       0.18%       0.00         24       0.00%       0.00         25       0.12%       1.96         26       0.00%       0.00         27       0.12%       0.00
17     4.57%     0.98       18     78.60%     59.80       19     13.17%     25.49       20     1.65%     3.92       21     0.73%     2.94       22     0.37%     2.94       23     0.18%     0.00       24     0.00%     0.00       25     0.12%     1.96       26     0.00%     0.00       27     0.12%     0.00
18     78.60%     59.80%       19     13.17%     25.49%       20     1.65%     3.92%       21     0.73%     2.94%       22     0.37%     2.94%       23     0.18%     0.00%       24     0.00%     0.00%       25     0.12%     1.96%       26     0.00%     0.00%       27     0.12%     0.00%
19     13.17%     25.49       20     1.65%     3.92       21     0.73%     2.94       22     0.37%     2.94       23     0.18%     0.00       24     0.00%     0.00       25     0.12%     1.96       26     0.00%     0.00       27     0.12%     0.00
20     1.65%       21     0.73%       22     0.37%       23     0.18%       24     0.00%       25     0.12%       26     0.00%       27     0.12%       0.00%       0.00%       0.00%       0.00%       0.00%       0.00%       0.00%
21     0.73%     2.94       22     0.37%     2.94       23     0.18%     0.00       24     0.00%     0.00       25     0.12%     1.96       26     0.00%     0.00       27     0.12%     0.00
22     0.37%     2.94       23     0.18%     0.00       24     0.00%     0.00       25     0.12%     1.96       26     0.00%     0.00       27     0.12%     0.00
23     0.18%     0.00%       24     0.00%     0.00%       25     0.12%     1.96%       26     0.00%     0.00%       27     0.12%     0.00%
24     0.00%       25     0.12%       26     0.00%       27     0.12%
25     0.12%     1.96       26     0.00%     0.00%       27     0.12%     0.00%
26     0.00%       27     0.12%       0.00%
27 0.12% <b>0.00</b> 9
28 0.00%
2.0070
29 0.00% <b>0.00</b>
30 0.00% <b>0.00</b>
31 0.06% <b>0.00</b>
32 0.06% <b>0.00</b>
33 0.00% <b>0.00</b>
34 0.00% <b>0.00</b>
35 0.00% <b>0.00</b>
36 0.00% <b>0.00</b>
37 0.00% <b>0.00</b>
38 0.00% <b>0.00</b>
39 0.06% <b>0.98</b>
40 0.00% <b>0.00</b>
41 0.00% <b>0.00</b>
42 0.00% <b>0.00</b>
43 0.00% <b>0.00</b>
44 0.00% <b>0.00</b>
45 0.00% <b>0.00</b>
46 0.00% <b>0.00</b>
47 0.06% <b>0.98</b>
48 0.00% <b>0.00</b>
49 0.00% <i>0.00</i>
50 0.00% <b>0.00</b>

51	0.00%	0.00%
52	0.00%	0.00%
53	0.00%	0.00%
54	0.00%	0.00%
55	0.00%	0.00%
56	0.00%	0.00%
57	0.00%	0.00%
58	0.00%	0.00%
59	0.00%	0.00%
60	0.00%	0.00%
61	0.00%	0.00%
62	0.00%	0.00%
63	0.00%	0.00%
64	0.00%	0.00%
65+	0.06%	0.00%
Total Respondents	1640	102

#### How many hours do you typically spend studying each week?

	National Average 2019- 2020	Dynamic Project Segment 2019-2020
0 hours	0.86%	0.00%
1 - 5 hours	29.60%	25.49%
6 - 10 hours	35.69%	35.29%
11 - 15 hours	17.54%	14.71%
16 - 20 hours	9.54%	16.67%
21 - 25 hours	3.88%	3.92%
26 - 30 hours	2.28%	3.92%
More than 30 hours	0.62%	0.00%
Total Respondents	1625	102

Is the number of hours that you indicated in the last question more or less than you expected?

	National Average 2019- 2020	Dynamic Project Segment 2019-2020
More hours than I expected	22.43%	24.51%
About what I expected	58.66%	50.98%
Fewer hours than what I expected	18.92%	24.51%
Total Respondents	1623	102

How many	hours (during	g the academic	vear) do v	vou typically	work for pay?

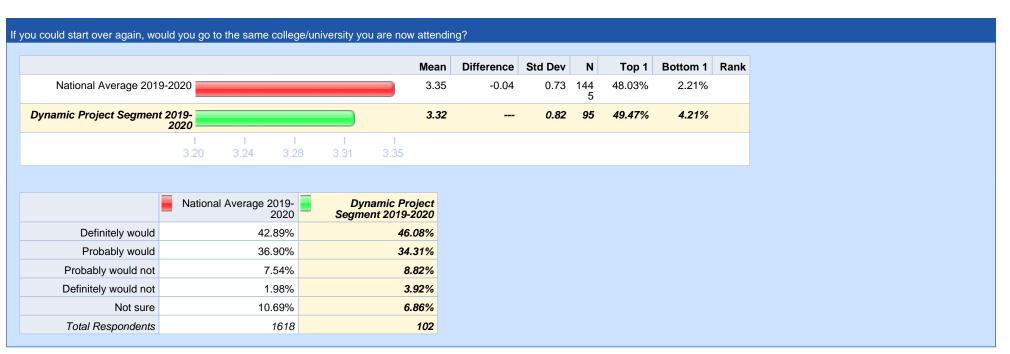
	National Average 2019- 2020	Dynamic Project Segment 2019-2020
I do not work for pay during the academic year.	65.00%	61.76%
1 - 10 hours per week	14.60%	21.57%
11 - 15 hours per week	8.32%	4.90%
16 - 20 hours per week	5.91%	6.86%
21 - 35 hours per week	4.56%	2.94%
36 - 40 hours per week	0.99%	1.96%
41+ hours per week	0.62%	0.00%
Total Respondents	1623	102

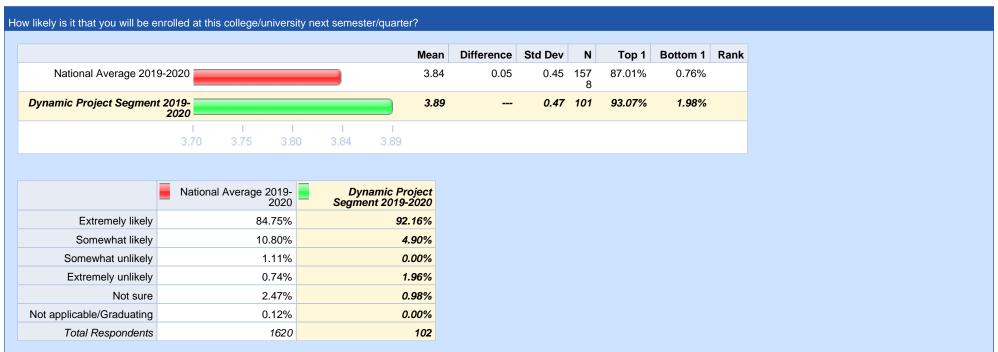
## Are you the first in your family to go to college (i.e., neither of your parents/guardians or siblings have attended any college)?

	National Average 2019- 2020	Dynamic Project Segment 2019-2020
Yes	20.70%	16.67%
No	79.30%	83.33%
Total Respondents	1618	102

## What is your expected GPA for this semester/quarter?

	National Average 2019- 2020	Dynamic Project Segment 2019-2020
3.5 - 4.0	58.51%	63.73%
3.0 - 3.4	36.78%	27.45%
2.5 - 2.9	4.02%	7.84%
2.0 - 2.4	0.43%	0.00%
Below 2.0	0.25%	0.98%
Total Respondents	1615	102





# National Average 2019-2020

- Clarion University NASPA Consortium: Orientation and New Student Programs Benchmark 2019-2020
- Eastern Connecticut State University NASPA Consortium: Orientation and New Student Programs Benchmark 2019-2020
- Fordham University Lincoln Center NASPA Consortium: Orientation and New Student Programs Benchmark 2019-2020
- Fordham University NASPA Consortium: Orientation and New Student Programs Benchmark 2019-2020
- Hobart and William Smith Colleges NASPA Consortium: Orientation and New Student Programs Benchmark 2019-2020
- University of Idaho NASPA Consortium: Orientation and New Student Programs Benchmark 2019-2020
- West Chester University NASPA Consortium: Orientation and New Student Programs Benchmark 2019-2020
- West Texas A&M University NASPA Consortium: Orientation and New Student Programs Benchmark 2019-2020