

University of Idaho HERI Faculty Survey 2014 Results

Full-Time Undergraduate Teaching Faculty

University of Idaho N=142

Public Universities - low N=539

Higher Education Research Institute, University of California at Los Angeles

THE FACULTY EXPERIENCE

Results from the HERI Faculty Survey highlight key areas of faculty's engagement in teaching, research, and service activities. The survey also touches on faculty's level of stress, satisfaction with their institution, and perspectives for undergraduate education.

- Academic outcomes and experiences
- Co-curricular outcomes and experiences
- Diversity
- Future plans
- Satisfaction



Table of Contents

Demographics

Sex

Race/Ethnicity

Academic Department

Teaching Practices

Student-Centered Pedagogy

Habits of Mind

Technology in the Classroom

Types of Courses Faculty Teach

Teaching Load

• Research Activities

Scholarly Productivity

Foci of Faculty Research

Faculty Collaboration with Undergraduates on Research

Faculty Satisfaction

Workplace Satisfaction

Satisfaction with Compensation

Satisfaction with Pay Equity and Family Flexibility

Overall Satisfaction

Sources of Faculty Stress

Career-Related Stress

Stress Due to Subtle Discrimination, by Gender

Stress Due to Subtle Discrimination, by Race

Additional Sources of Stress

• Faculty's Perspectives on Campus Climate

Institutional Perspective: Commitment to Diversity

Perspectives on Campus Climate for Diversity

Institutional Perspective: Commitment to Civic

Engagement

Institutional Perspective: Commitment to Prestige

Campus and Departmental Climate

Shared Governance

Institutional Commitment



A Note about CIRP Constructs

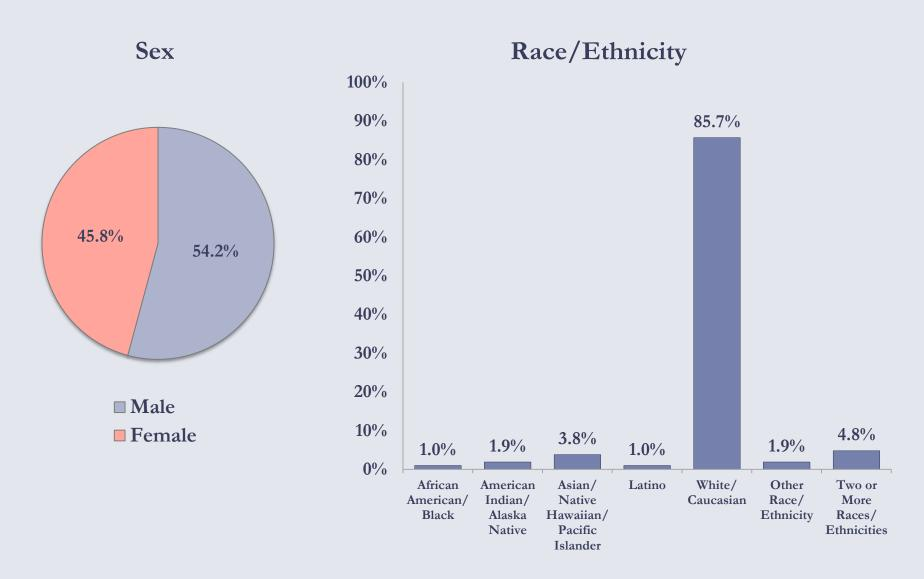
We use the CIRP constructs throughout this PowerPoint to help summarize important information about your faculty from the HERI Faculty Survey.

Constructs

Constructs statistically aggregate questions from the HERI Faculty Survey that tap into key features of the faculty experience. These faculty traits and institutional practices contribute to faculty's engagement with students in the classroom, their research productivity, and their overall satisfaction.



Demographics

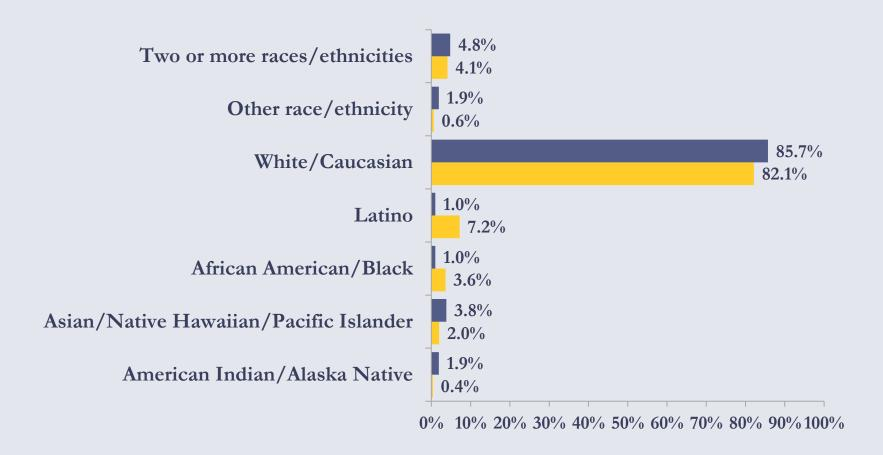


2014 HERI Faculty Survey



Demographics

Race/Ethnicity



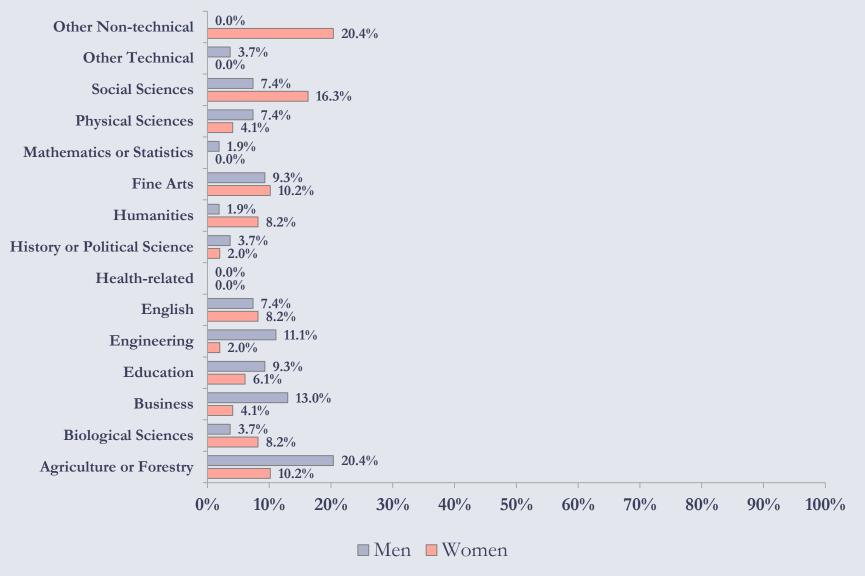
■ Your Institution ■ Comparison Group

6



Demographics

Academic Department (Aggregated)







Teaching Practices

Faculty differ in the types of courses they teach and the methods they use to deliver content to students.



Student-Centered Pedagogy

Student-Centered Pedagogy measures the extent to which faculty use student-centered teaching and evaluation methods in their courses.



Construct Items

- Student presentations
- Student evaluations of each others' work
- Class discussions
- Cooperative learning (small groups)
- Experiential learning/Field studies
- Group projects
- Student-selected topics for course content

9

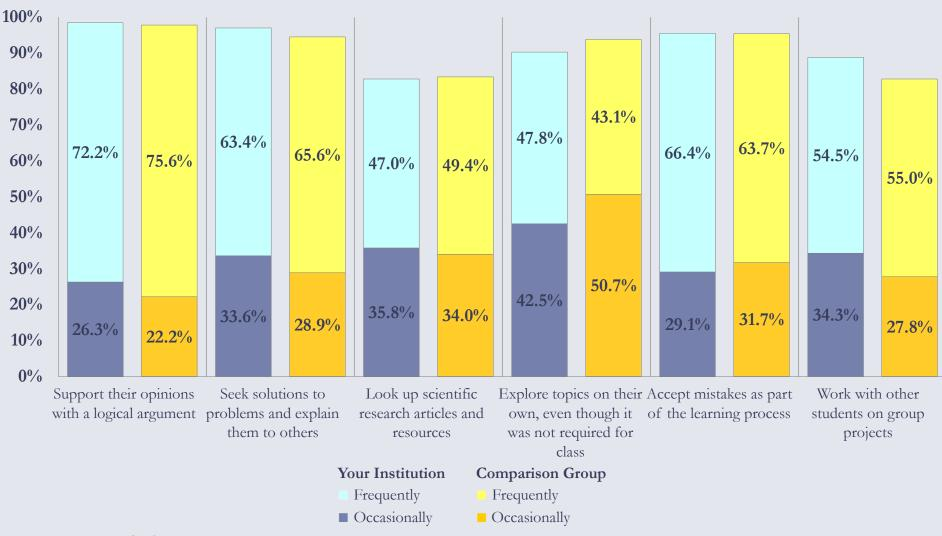
- Reflective writing/journaling
- Using student inquiry to drive learning

■ Your Institution ■ Comparison Group



Habits of Mind

These items measure the extent to which faculty structure courses to develop habits of mind for lifelong learning in students.





Habits of Mind

These items measure the extent to which faculty structure courses to develop habits of mind for lifelong learning in students.








Technology in the Classroom

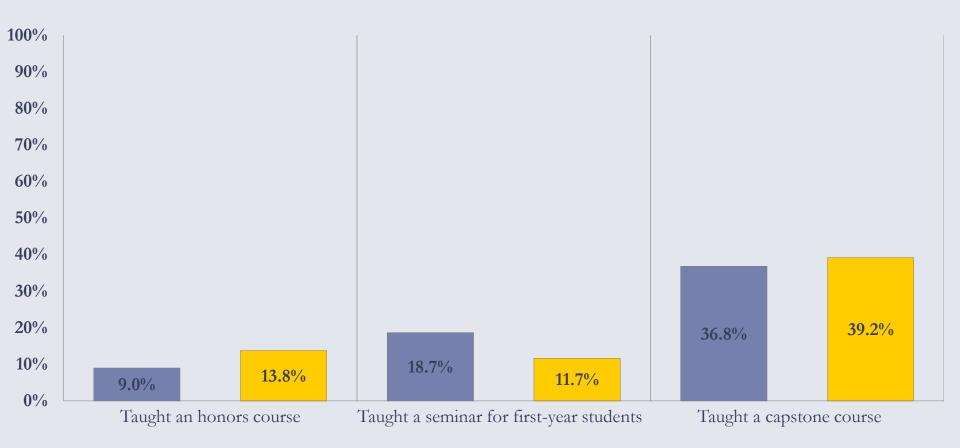
Classrooms are becoming more technologically advanced, and faculty increasingly utilize new technologies to engage students.







Types of Courses Faculty Teach



■ Your Institution ■ Comparison Group



Average Number of Courses Taught This Term







Research Activities



Scholarly Productivity

A unified measure of the scholarly activity of faculty.



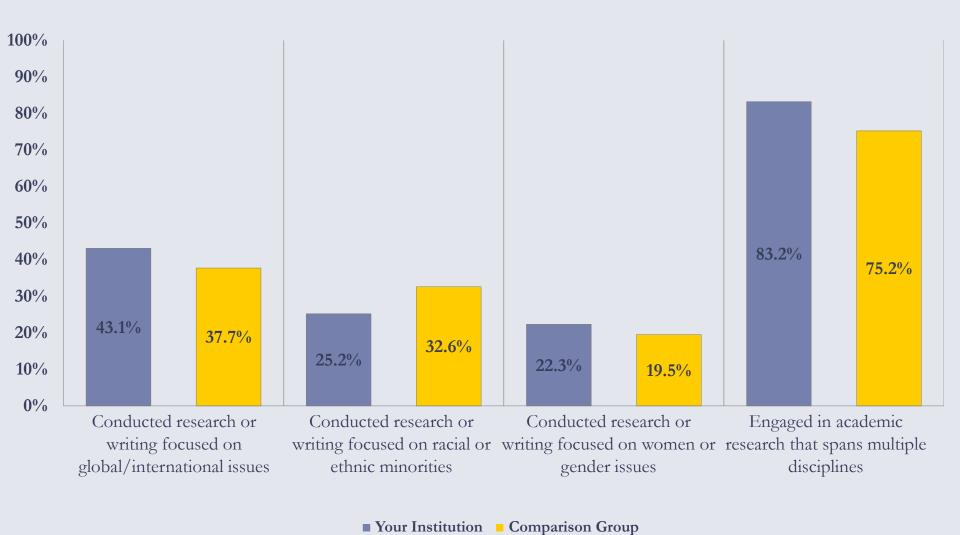
Construct Items

- Articles in academic and professional journals
- Chapters in edited volumes
- Professional writings published or accepted for publication in the last two years

■ Your Institution ■ Comparison Group



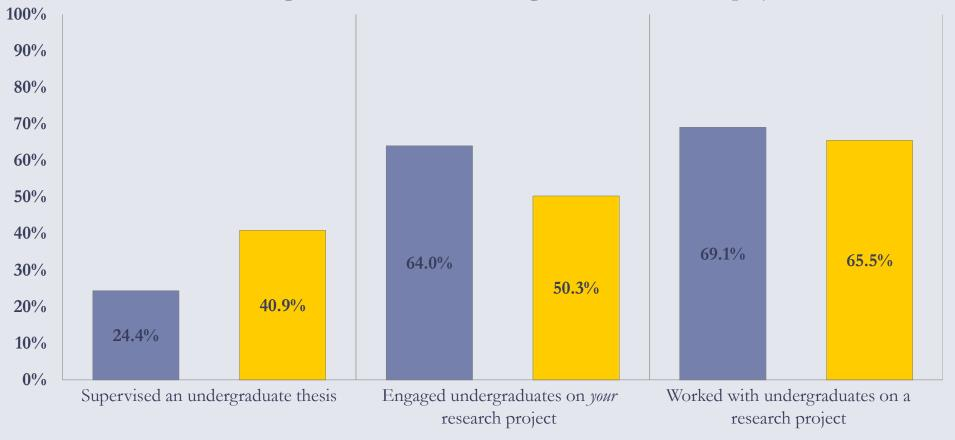
Foci of Faculty Research





Faculty Collaboration with Undergraduates on Research

With undergraduate research becoming a priority at many campuses, faculty are increasingly being asked to work with undergraduates on research projects.



■ Your Institution ■ Comparison Group





Faculty Satisfaction



Workplace Satisfaction

Workplace Satisfaction measures the extent to which faculty are satisfied with their working environment.



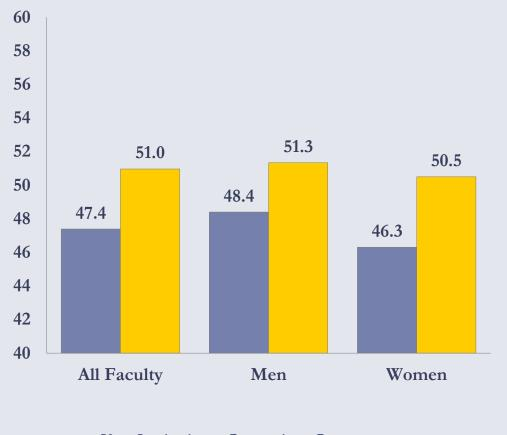
Construct Items

- Autonomy and independence
- Professional relationships with other faculty
- Competency of colleagues
- Departmental leadership
- Course assignments



Satisfaction with Compensation

Satisfaction with Compensation measures the extent to which faculty are satisfied with their compensation packages.



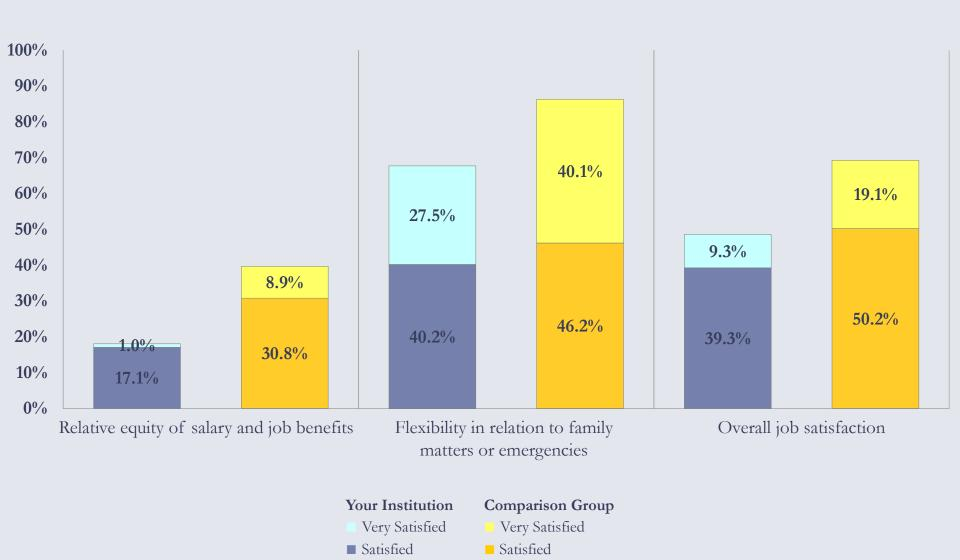
Construct Items

- Salary
- Retirement benefits
- Opportunity for scholarly pursuits
- Teaching load
- Job security
- Prospects for career advancement

■ Your Institution ■ Comparison Group

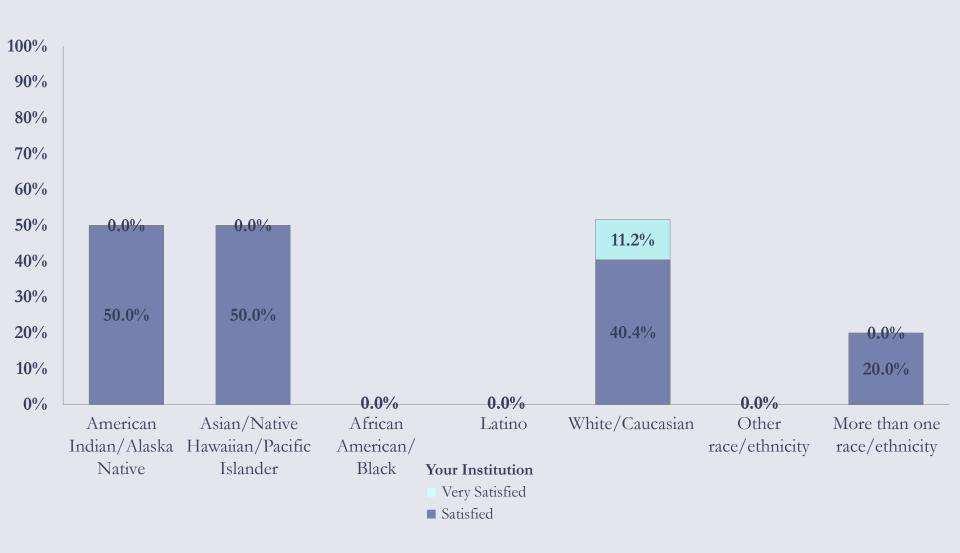


Faculty Satisfaction with Pay Equity and Family Flexibility





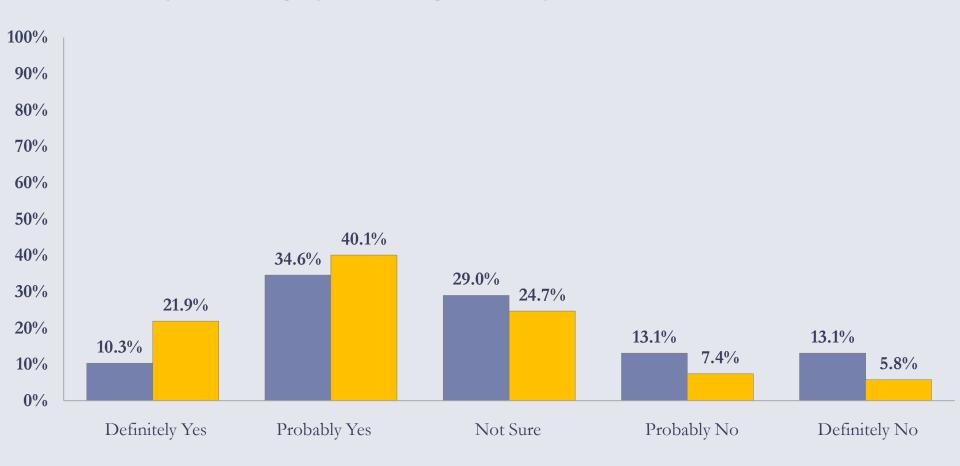
Overall Faculty Job Satisfaction





Overall Satisfaction

"If you could begin your career again, would you still want to come to this institution?"



■ Your Institution ■ Comparison Group





Sources of Faculty Stress



Career-Related Stress

Career-Related Stress measures the amount of stress faculty experience related to their career.



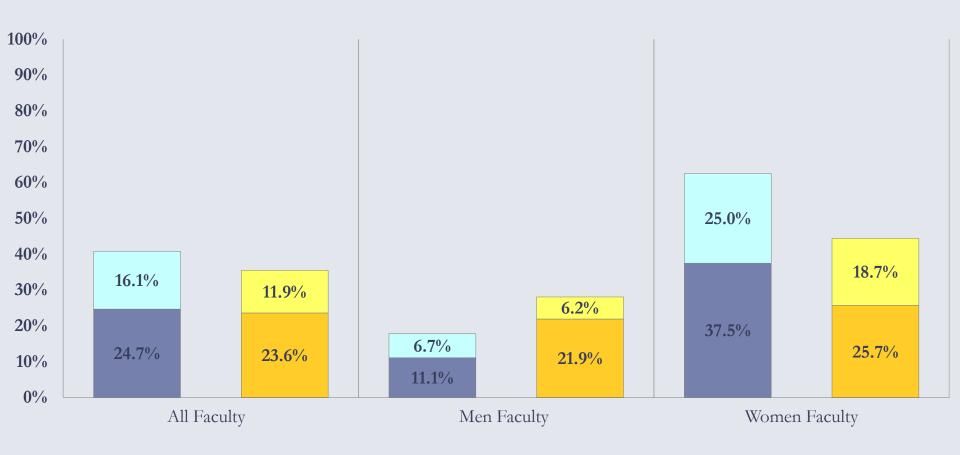
Construct Items

- Committee work
- Colleagues
- Students
- Research or publishing demands
- Institutional procedures/red tape
- Teaching load
- Lack of personal time
- Self-imposed high expectations

■ Your Institution ■ Comparison Group



Stress Due to Subtle Discrimination, by Gender





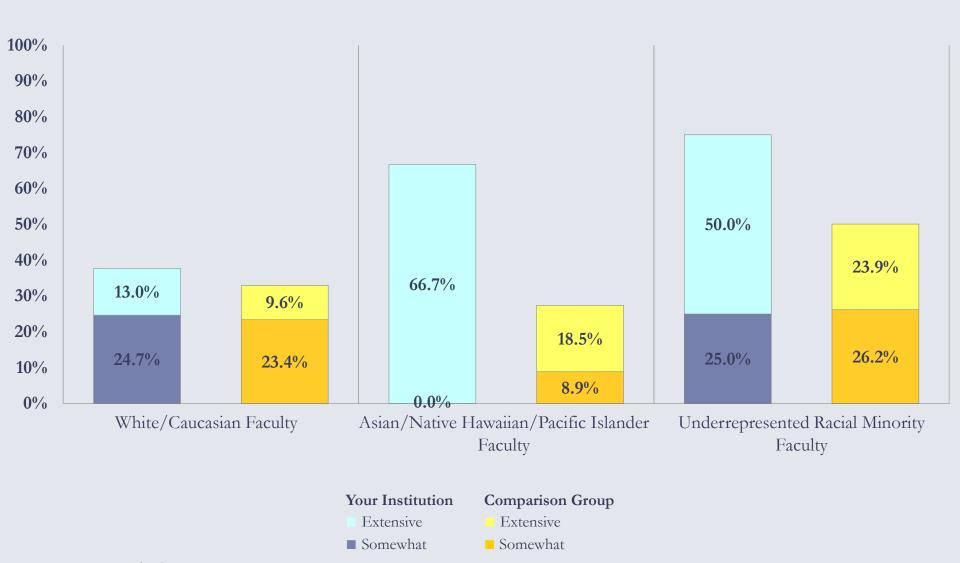
Your Institution

2014 HERI Faculty Survey Return to Table of Contents 27

Comparison Group



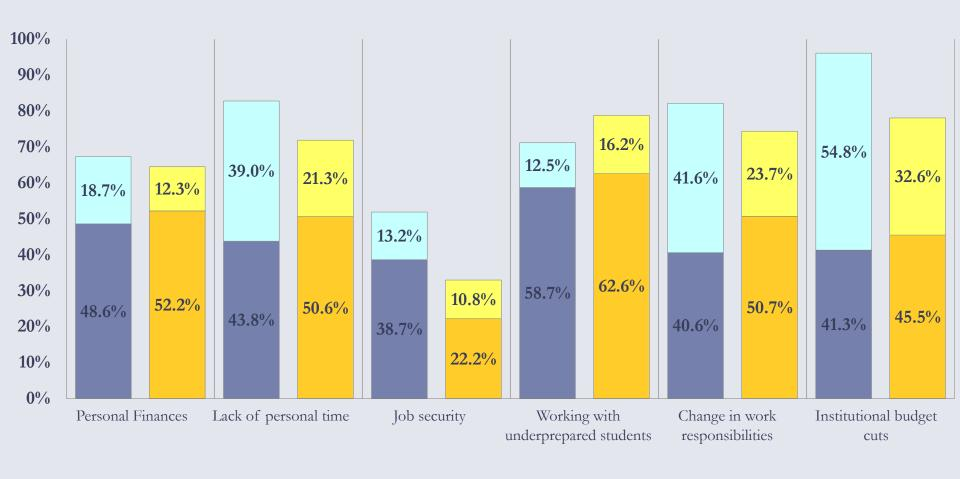
Stress Due to Subtle Discrimination, by Race






Additional Sources of Faculty Stress

"Please indicate the extent to which each of the following has been a source of stress for you during the last two years:"







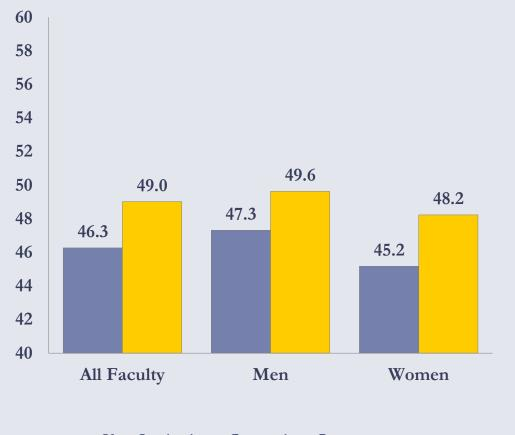


Faculty's Perspectives on Campus Climate



Institutional Priority: Commitment to Diversity

Commitment to Diversity measures the extent to which faculty believe their institution is committed to creating a diverse multicultural campus environment.



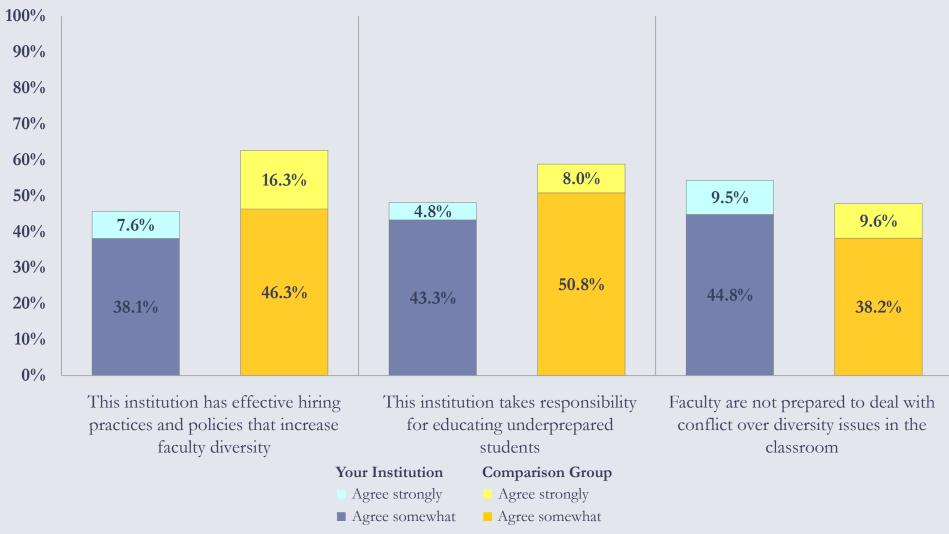
Construct Items

- To recruit more minority students
- To increase the representation of women in the faculty and administration
- To increase the representation of minorities in the faculty and administration

■ Your Institution ■ Comparison Group



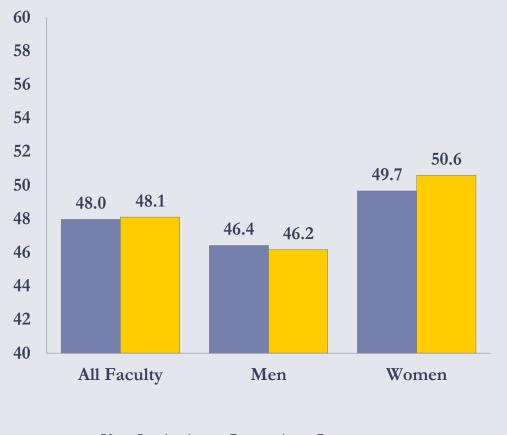
Perspectives on Campus Climate for Diversity





Institutional Priority: Civic Engagement

Civic Engagement measures the extent to which faculty believe their institution is committed to facilitating civic engagement among students and faculty.



Construct Items

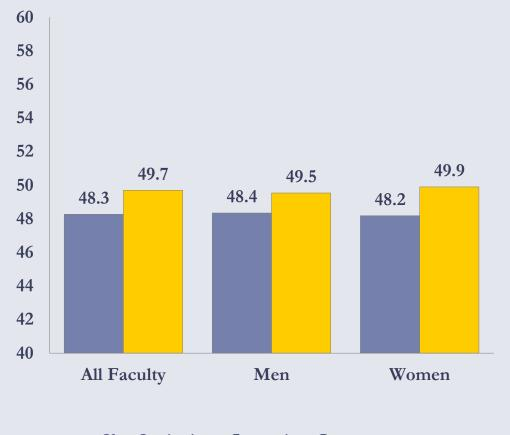
- To facilitate student involvement in community service
- To provide resources for faculty to engage in community-based teaching or research
- To create and sustain partnerships with surrounding communities

■ Your Institution ■ Comparison Group



Institutional Priority: Increasing Prestige

Increasing Prestige measures the extent to which faculty believe their institution is committed to increasing its prestige.



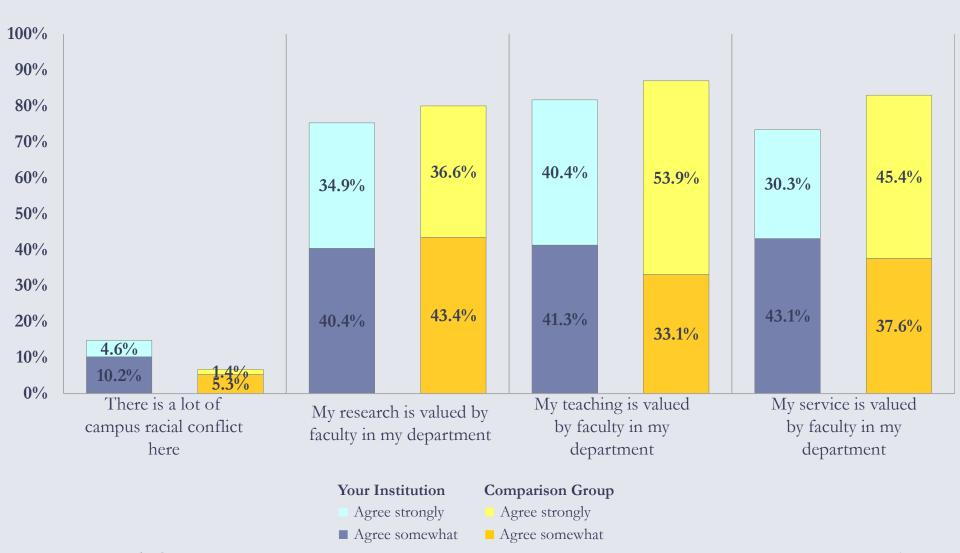
Construct Items

- To increase or maintain institutional prestige
- To hire faculty "stars"
- To enhance the institution's national image

■ Your Institution ■ Comparison Group

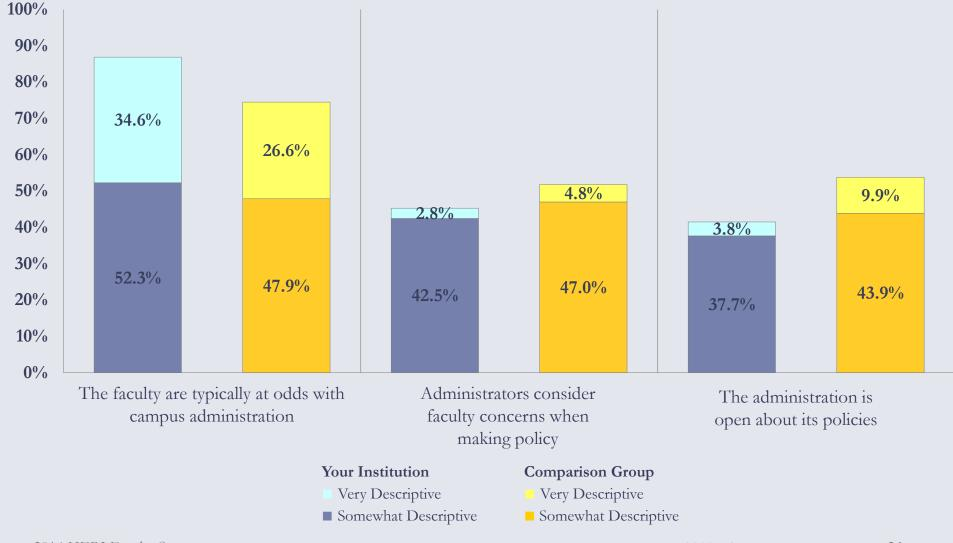


Faculty's Perspectives on Campus and Departmental Climate



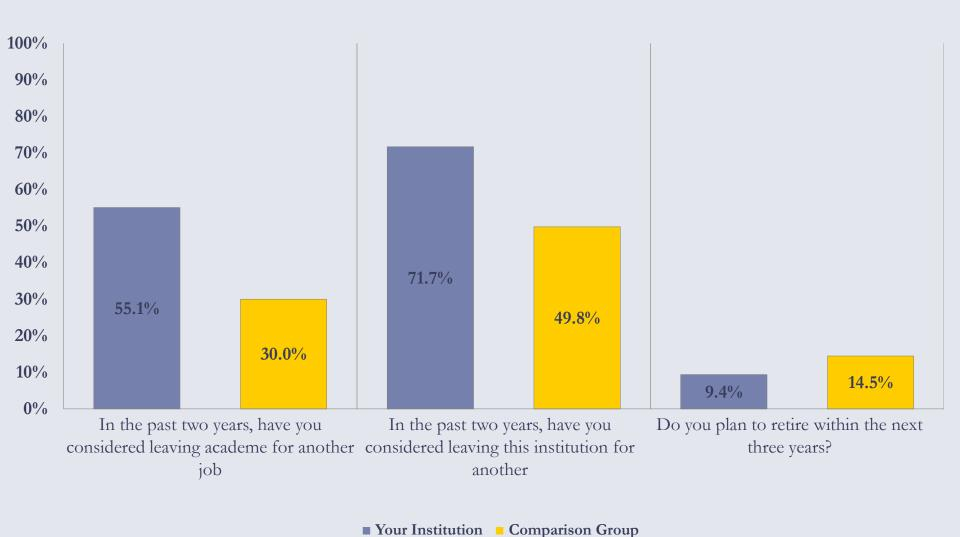


Faculty Perspectives on Shared Governance





Institutional Commitment





The more you get to know your faculty, the better you can understand their needs.

For more information about HERI/CIRP Surveys

The Freshman Survey
Your First College Year Survey
Diverse Learning Environments Survey
College Senior Survey
The Faculty Survey

Please contact: heri@ucla.edu (310) 825-1925 www.heri.ucla.edu

38