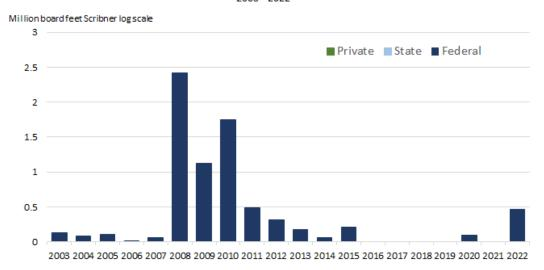
#### **ONEIDA COUNTY'S FOREST PRODUCTS INDUSTRY 2022**

#### TIMBER HARVEST





Sources: Idaho Department of Lands, U.S. Forest Service, U.S. Department of Interior, Bureau of Land Management, Bureau of Indian Affairs, and UM Bureau of Business and Economic Research

million board feet +100% from 2021

0% from **Private** lands

from State lands

.00% from Federal lands

#### FOREST SECTOR GDP AND JOBS

## 0.0%

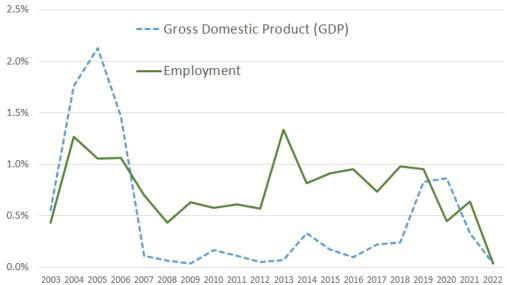
of total county **GDP** 

-100% from 2021

0.0% of total county employment -100% from 2021

#### Forest Products Industry Economic Contributions

as a proportion of total county economy





Idaho Forest, Wildlife and Range Experiment Station Moscow, Idaho

DIRECTOR Dennis R. Becker, Ph.D. This publication issued as contribution No.1100 of the Idaho Forest, Wildlife and Range Experiment Station

Station Bulletin 115 | February 2024

#### **ONEIDA COUNTY'S FOREST PRODUCTS INDUSTRY 2022**

#### **ECONOMIC CONTRIBUTIONS**

#### **DIRECT EFFECTS**

initial spending by FPI businesses for

- Forest Management (foresters)
- Harvest Operations (loggers)
- Wood Products, Paper, and Furniture Manufacturing (mill workers)

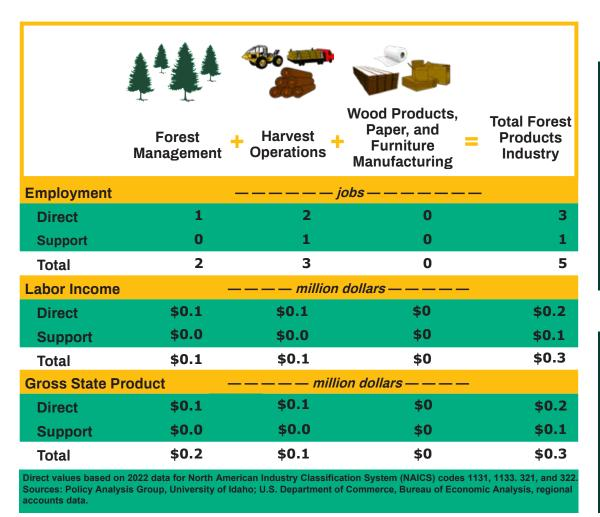


#### SUPPORT EFFECTS

additional spending by FPI businesses for supplies and by FPI workers, for example

- Harvesting equipment
- Mill equipment
- Home sales to workers
- Food for workers' families

# **\$0.3** Million to Idaho's Gross State Product and **5** jobs



Each Million
Board Feet of
Timber Harvested
in Idaho
Provides
30
Jobs
18 direct jobs plus
12 support jobs

### REPORT CONTRIBUTORS:

Greg Alward, Ph.D., Senior Researcher

Greg Latta, Ph.D., Director

Electronic copies available at: www.uidaho.edu/cnr/policy-analysis-group/research/forest-products-industry-reports

