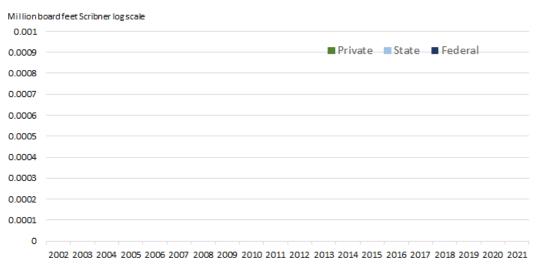
### MINIDOKA COUNTY'S FOREST PRODUCTS INDUSTRY 2021

### TIMBER HARVEST

Minidoka County Timber Harvest by Ownership 2002 - 2021



million board feet -% from 2020

0% from **Private** lands

from State lands

from Federal lands

Sources: Idaho Department of Lands, U.S. Forest Service, U.S. Department of Interior, Bureau of Land Management, Bureau of Indian Affairs, and UM Bureau of Business and Economic Research

# FOREST SECTOR GDP AND JOBS

0.5%

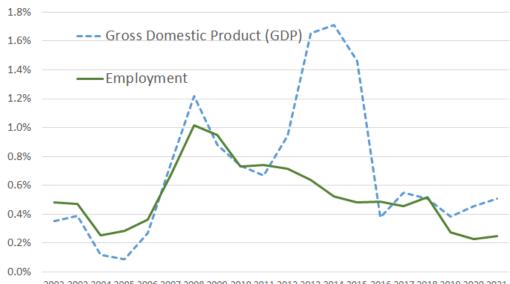
of total county **GDP** 

+12% from 2020

0.2% of total county employment +8% from 2020

# Forest Products Industry Economic Contributions

as a proportion of total county economy



2002 2003 2004 2005 2006 2007 2008 2009 2010 2011 2012 2013 2014 2015 2016 2017 2018 2019 2020 2021



Idaho Forest, Wildlife and Range Experiment Station Moscow, Idaho

DIRECTOR Dennis R. Becker, Ph.D.

This publication issued as contribution No. 1098 of the Idaho Forest, Wildlife and Range Experiment Station

Station Bulletin 113 | November 2022

## **MINIDOKA COUNTY'S FOREST PRODUCTS INDUSTRY 2021**

## **ECONOMIC CONTRIBUTIONS**

#### **DIRECT EFFECTS**

initial spending by FPI businesses for

- Forest Management (foresters)
- Harvest Operations (loggers)
- Wood Products, Paper, and Furniture Manufacturing (mill workers)

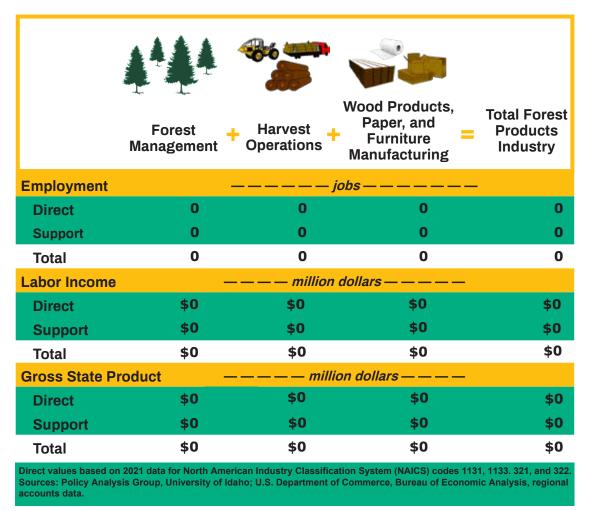


#### SUPPORT EFFECTS

additional spending by FPI businesses for supplies and by FPI workers, for example

- Harvesting equipment
- Mill equipment
- Home sales to workers
- Food for workers' families

# **\$0** Million to Idaho's Gross State Product and 0 jobs



Each Million
Board Feet of
Timber Harvested
in Idaho
Provides
30
Jobs
14 direct jobs
plus
16 support jobs

REPORT CONTRIBUTORS:

Greg Alward, Ph.D., Senior Researcher

Greg Latta, Ph.D., Director

Electronic copies available at: www.uidaho.edu/cnr/policy-analysis-group/research/forest-products-industry-reports

