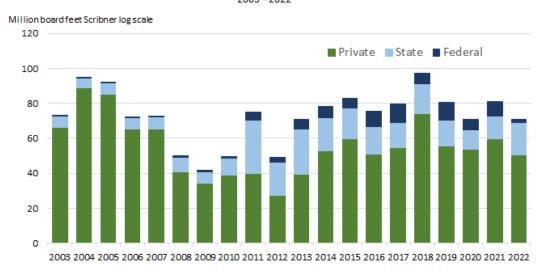
KOOTENAI COUNTY'S FOREST PRODUCTS INDUSTRY 2022

TIMBER HARVEST

Kootenai County Timber Harvest by Ownership



Sources: Idaho Department of Lands, U.S. Forest Service, U.S. Department of Interior, Bureau of Land Management, Bureau of Indian Affairs, and UM Bureau of Business and Economic Research

71
million board feet
-12% from 2021

71% from **Private** lands

26%

from State lands

3% from Federal lands

FOREST SECTOR GDP AND JOBS

4.1%

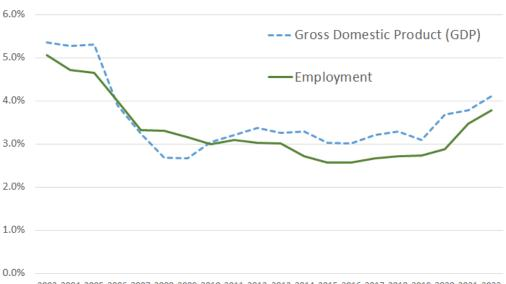
of total county *GDP*

+8% from 2021

3.8% of total county employment +9% from 2021

Forest Products Industry Economic Contributions

as a proportion of total county economy



2003 2004 2005 2006 2007 2008 2009 2010 2011 2012 2013 2014 2015 2016 2017 2018 2019 2020 2021 2022



Idaho Forest, Wildlife and Range Experiment Station Moscow, Idaho

DIRECTOR Dennis R. Becker, Ph.D. This publication issued as contribution No.1100 of the Idaho Forest, Wildlife and Range Experiment Station

Station Bulletin 115 | February 2024

KOOTENAI COUNTY'S FOREST PRODUCTS INDUSTRY 2022

ECONOMIC CONTRIBUTIONS

DIRECT EFFECTS

initial spending by FPI businesses for

- Forest Management (foresters)
- Harvest Operations (loggers)
- Wood Products, Paper, and Furniture Manufacturing (mill workers)

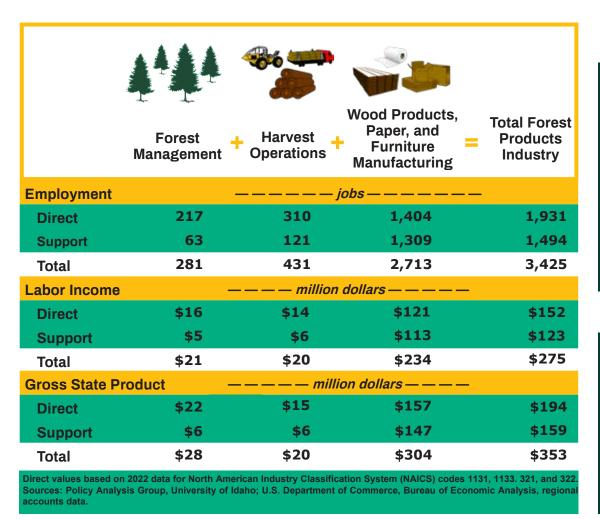


SUPPORT EFFECTS

additional spending by FPI businesses for supplies and by FPI workers, for example

- Harvesting equipment
- Mill equipment
- Home sales to workers
- Food for workers' families

\$353 Million to Idaho's Gross State Product More than 3,400 jobs



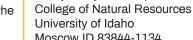
Each Million Board Feet of **Timber Harvested** in Idaho **Provides** 18 direct jobs plus 12 support jobs

REPORT CONTRIBUTORS:

Greg Alward, Ph.D., Senior Researcher

Greg Latta, Ph.D., Director

Electronic copies available at: www.uidaho.edu/cnr/policy-analysis-group/research/forest-products-industry-reports



Policy Analysis Group

University of Idaho Moscow ID 83844-1134 208.885.5776 pag@uidaho.edu

