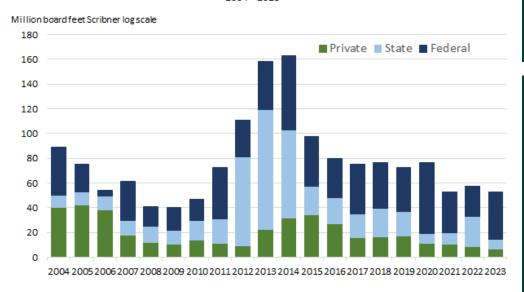
IDAHO COUNTY'S FOREST PRODUCTS INDUSTRY 2023

TIMBER HARVEST





53
million board feet
-8% from 2022

13% from Private lands

14% from State lands

73% from Federal lands

Sources: Idaho Department of Lands, U.S. Forest Service, U.S. Department of Interior, Bureau of Land Management, Bureau of Indian Affairs, and UM Bureau of Business and Economic Research

FOREST SECTOR GDP AND JOBS

8.3%

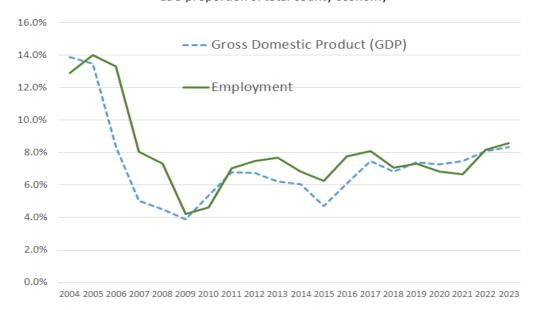
of total county *GDP*

+3% from 2022

8.6% of total county employment +5% from 2022

Forest Products Industry Economic Contributions

as a proportion of total county economy





Idaho Forest, Wildlife and Range Experiment Station Moscow, Idaho

DIRECTOR Dennis R. Becker, Ph.D. This publication issued as contribution No.1101 of the Idaho Forest, Wildlife and Range Experiment Station

Station Bulletin 116 | January 2025

IDAHO COUNTY'S FOREST PRODUCTS INDUSTRY 2023

ECONOMIC CONTRIBUTIONS

DIRECT EFFECTS

initial spending by FPI businesses for

- Forest Management (foresters)
- Harvest Operations (loggers)
- Wood Products, Paper, and Furniture Manufacturing (mill workers)

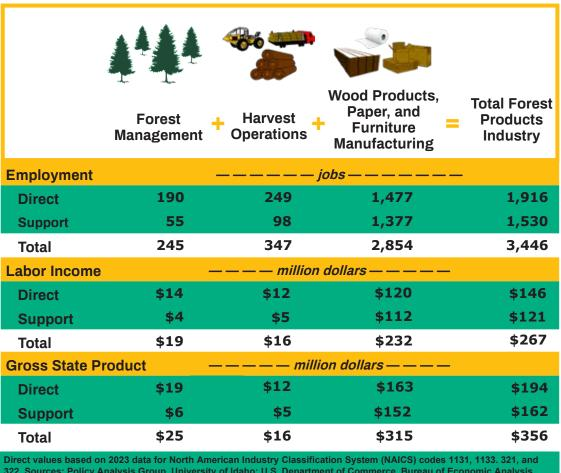


SUPPORT EFFECTS

additional spending by FPI businesses for supplies and by FPI workers, for example

- Harvesting equipment
- Mill equipment
- Home sales to workers
- Food for workers' families

\$356 Million to Idaho's Gross State Product More than 3,400 jobs



322. Sources: Policy Analysis Group, University of Idaho; U.S. Department of Commerce, Bureau of Economic Analysis, regional accounts data

Each Million Board Feet of **Timber Harvested** in Idaho **Provides** 18 direct jobs plus 12 support jobs

REPORT CONTRIBUTORS:

Greg Alward, Ph.D., Senior Researcher

Greg Latta, Ph.D., Director

Electronic copies available at: www.uidaho.edu/cnr/policy-analysis-group/research/forest-products-industry-reports

