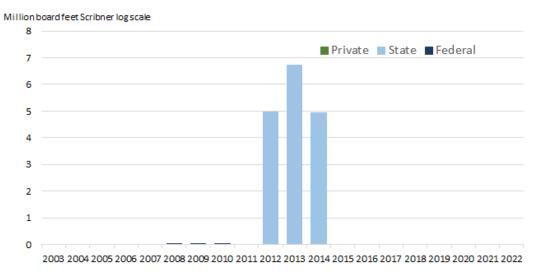
# **BUTTE COUNTY'S FOREST PRODUCTS INDUSTRY 2022**

### TIMBER HARVEST





million board feet
-% from 2021

0% from Private lands

from **State** lands

from **Federal** lands

Sources: Idaho Department of Lands, U.S. Forest Service, U.S. Department of Interior, Bureau of Land Management, Bureau of Indian Affairs, and UM Bureau of Business and Economic Research

## FOREST SECTOR GDP AND JOBS

0.4%

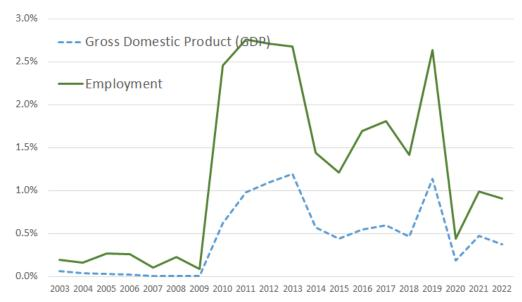
of total county *GDP* 

-22% from 2021

0.9% of total county employment -8% from 2021

# **Forest Products Industry Economic Contributions**

as a proportion of total county economy





Idaho Forest, Wildlife and Range Experiment Station Moscow, Idaho

DIRECTOR Dennis R. Becker, Ph.D. This publication issued as contribution No.1100 of the Idaho Forest, Wildlife and Range Experiment Station

Station Bulletin 115 | February 2024

# **BUTTE COUNTY'S FOREST PRODUCTS INDUSTRY 2022**

### **ECONOMIC CONTRIBUTIONS**

#### **DIRECT EFFECTS**

initial spending by FPI businesses for

- Forest Management (foresters)
- Harvest Operations (loggers)
- Wood Products, Paper, and Furniture Manufacturing (mill workers)

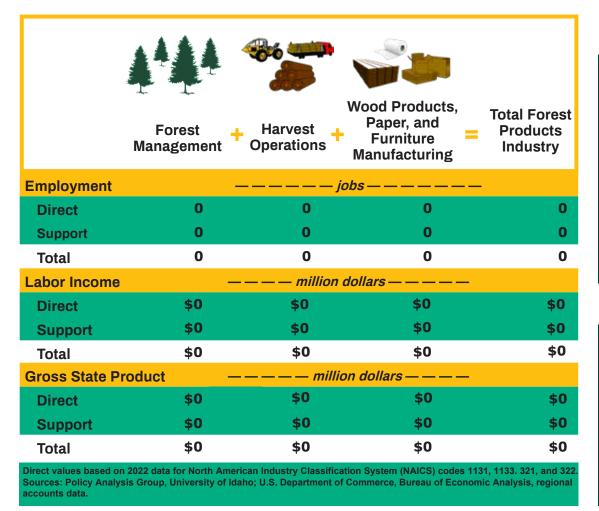


#### SUPPORT EFFECTS

additional spending by FPI businesses for supplies and by FPI workers, for example

- Harvesting equipment
- Mill equipment
- Home sales to workers
- Food for workers' families

# **\$0** Million to Idaho's Gross State Product and 0 jobs



**Each Million Board Feet of Timber Harvested** in Idaho **Provides** 18 direct jobs plus 12 support jobs

> **REPORT CONTRIBUTORS:**

Greg Alward, Ph.D., Senior Researcher

Greg Latta, Ph.D., Director

Electronic copies available at: www.uidaho.edu/cnr/policy-analysis-group/research/forest-products-industry-reports

