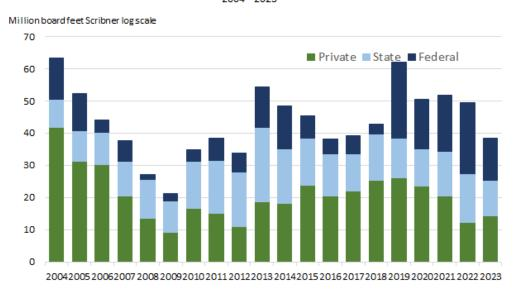
BOUNDARY COUNTY'S FOREST PRODUCTS INDUSTRY 2023

TIMBER HARVEST

Boundary County Timber Harvest by Ownership



38
million board feet
-22% from 2022

37%
from Private lands
29%
from State lands

34% from Federal lands

Sources: Idaho Department of Lands, U.S. Forest Service, U.S. Department of Interior, Bureau of Land Management, Bureau of Indian Affairs, and UM Bureau of Business and Economic Research

FOREST SECTOR GDP AND JOBS

140/0

of total county

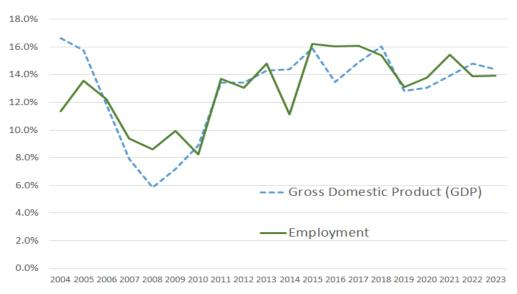
GDP

-3% from 2022

14% of total county employment -0% from 2022

Forest Products Industry Economic Contributions

as a proportion of total county economy





Idaho Forest, Wildlife and Range Experiment Station Moscow, Idaho

DIRECTOR Dennis R. Becker, Ph.D. This publication issued as contribution No. 1101 of the Idaho Forest, Wildlife and Range Experiment

Station Bulletin 116 | January 2025

BOUNDARY COUNTY'S FOREST PRODUCTS INDUSTRY 2023

ECONOMIC CONTRIBUTIONS

DIRECT EFFECTS

initial spending by FPI businesses for

- Forest Management (foresters)
- Harvest Operations (loggers)
- Wood Products, Paper, and Furniture Manufacturing (mill workers)

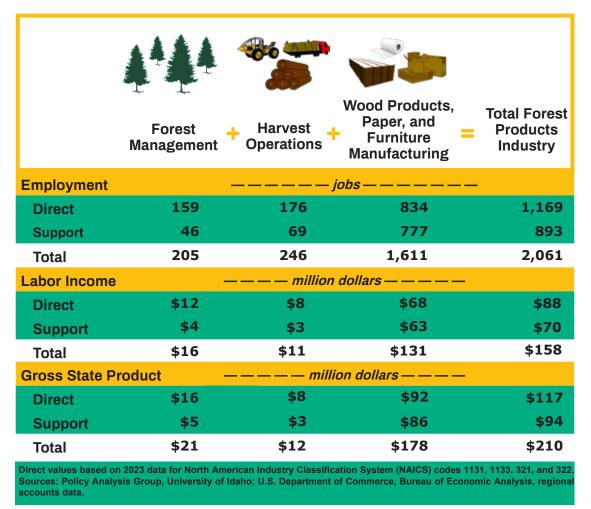


SUPPORT EFFECTS

additional spending by FPI businesses for supplies and by FPI workers, for example

- Harvesting equipment
- Mill equipment
- Home sales to workers
- Food for workers' families

\$210 Million to Idaho's Gross State Product More than 2,000 jobs



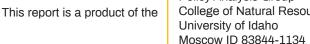
Each Million
Board Feet of
Timber Harvested
in Idaho
Provides
31
Jobs
18 direct jobs plus
12 support jobs

REPORT CONTRIBUTORS:

Greg Alward, Ph.D., Senior Researcher

Greg Latta, Ph.D., Director

Electronic copies available at: www.uidaho.edu/cnr/policy-analysis-group/research/forest-products-industry-reports



Policy Analysis Group College of Natural Resources University of Idaho Moscow ID 83844-1134 208.885.5776 pag@uidaho.edu

