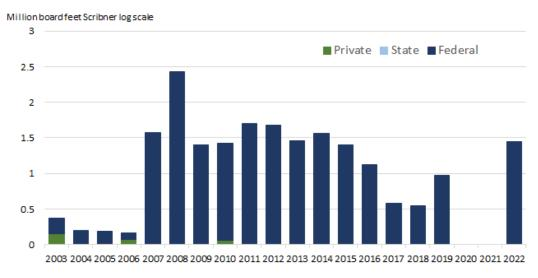
BONNEVILLE COUNTY'S FOREST PRODUCTS INDUSTRY 2022

TIMBER HARVEST





1.4
million board feet
+100% from 2021

0% from Private lands

0% from State lands

100% from Federal lands

Sources: Idaho Department of Lands, U.S. Forest Service, U.S. Department of Interior, Bureau of Land Management, Bureau of Indian Affairs, and UM Bureau of Business and Economic Research

FOREST SECTOR GDP AND JOBS

0.9%

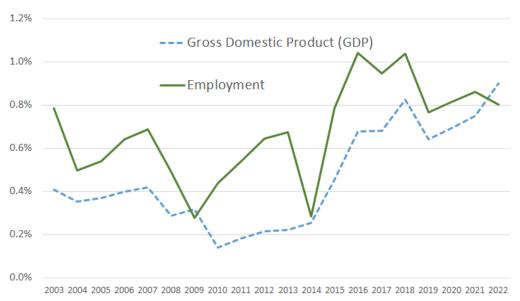
of total county *GDP*

+20% from 2021

0.8% of total county employment -7% from 2021

Forest Products Industry Economic Contributions

as a proportion of total county economy





Idaho Forest, Wildlife and Range Experiment Station Moscow, Idaho

DIRECTOR Dennis R. Becker, Ph.D. This publication issued as contribution No.1100 of the Idaho Forest, Wildlife and Range Experiment Station

Station Bulletin 115 | February 2024

BONNEVILLE COUNTY'S FOREST PRODUCTS INDUSTRY 2022

ECONOMIC CONTRIBUTIONS

DIRECT EFFECTS

initial spending by FPI businesses for

- Forest Management (foresters)
- Harvest Operations (loggers)
- Wood Products, Paper, and Furniture Manufacturing (mill workers)

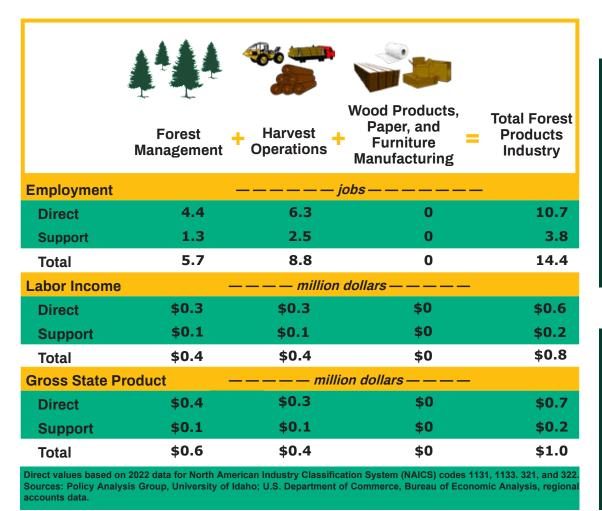


SUPPORT EFFECTS

additional spending by FPI businesses for supplies and by FPI workers, for example

- Harvesting equipment
- Mill equipment
- Home sales to workers
- Food for workers' families

\$1 Million to Idaho's Gross State Product and 14 jobs



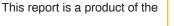
Each Million
Board Feet of
Timber Harvested
in Idaho
Provides
30
Jobs
18 direct jobs plus
12 support jobs

REPORT CONTRIBUTORS:

Greg Alward, Ph.D., Senior Researcher

Greg Latta, Ph.D., Director

Electronic copies available at: www.uidaho.edu/cnr/policy-analysis-group/research/forest-products-industry-reports



Policy Analysis Group College of Natural Resources University of Idaho Moscow ID 83844-1134 208.885.5776 pag@uidaho.edu

