Editing an Approved Plan

1 To change your approved study plan, log into VandalWeb and access your Student Profile. From the Student Profile, click on Degree Audit in the left hand menu.

2 From the Degree A	Audit click "PLANS"
University / Idaho AUDIT	TS EXCEPTIONS PLANS ADMIN
	Audits-test
	Data refreshed 07/13/2022 4:18 AM 🔁
	Student-ID Q Name
	Level Graduate Class Standing Graduate Major Adult/Org Learn <u>c</u> College Education, Health & Human Sci Advisor(s) Sydney Freeman, J
	Academic What-If Athletic Eligibility

3 Click on your active and approved study plan. The active plan will be indicated in the Active column.

Description	Active	Modified
New Grad Study Plan	No	07/12/2022
Test Plan	No	07/07/2022
19-March-2015	Yes	03/19/2015
a < Page	1 of 1 >	D
⊠ < Page		И

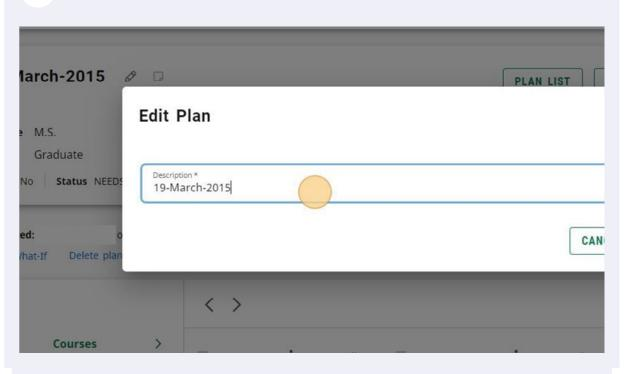
4 From your approved plan click "Save as copy" to make changes to an existing plan.

Level Graduate Active Yes Status APPROVE	Ð		
ast updated: on udit What-If Delete plan	03/19/2015 Save s cony	Create block	
Summer 2014 Credits: 3.0	:	Summer 2015 Gredits: 3.0	: Fal Cre
<u>́</u>		<u> </u>	

5 Click on the edit icon to change the title of your plan.

Level Craduate - Class Standian Craduate - Maior Adult/Orn Learne & Leadarshi
Level Graduate Class Standing Graduate Major Adult/Org Learng & Leadership
College Education, Health & Human Sci Advisor(s) Sydney Freeman, Jean Henscheid
19-March-2015
19-March-2015
Edit plan
Degree M.S.
Level Graduate
Active No Status NEEDS APPROVAL

Click the "Description " field.



7 Type in the new description for your plan. It is best practice to rename the description of the study plan that you are editing to include the date so that the old and new plan can easily be distinguished from one another.

8 Click	"SAVE"		
	м	×	
		CANCEL	
			ADD TERM SE
	:	Spring 2016 🕞 Credits: 6.0	Summer 201 Credits: 3.0

Navigating Your Plan Terms

Level Graduate Active No Status NEEDS APPROVAL			
Last updated: on 07/13/2022 Audit What-If Delete plan Save as			
Addit What's Delete plan Dave as			
=	< 🕗		
< Courses >	Next Summer 2014	:	Summer 201
	Credits: 3.0		Credits: 3.0
Search by course or title Q	credits. 5.0		

2 If you have multiple terms you may not be able to view all terms using the arrow navigation icons. In this case, click on the green hamburger menu on the left side above the sidebar to collapse this information.

]] Universityø/Idaho	AUDITS	EXCEPTIONS PLANS ADMIN	
		Last updated: on 07/13 Audit What-If Delete plan Sa	3/2022 ve as copy Create block
			< >
	Expan	d or collapse the sidebar urses	Spring 2016 - Credits: 6.0
		Course # Title	+
		ACCT - Accounting (ACCT) 🗸	AOLL 583

		enough that it is still not sho right corner of the terms to		
			۲	Ξ
		ADD TERM		
1g 2017 🖵 ts: 9.0	:	Expand Fall 2022 Credits: 3.0		
+		+	_	
560	:	AOLL 570		

Editing Courses

	+		+
AOLL 577 Credits: 3.0		AOLL 510 Credits: 3.0	:
	Ε		P
AOLL 502 Credits: 16.	land the second s	AOLL 583 Credits: 3.0	:
	Ε		P
	+		+

6 6	AOLL 577 Credits: 3.0	AOLL 510 Credits: 3.0	
P		P	D
	AOLL 502 Credits:	AOLL 583 Credits: 3.0	3
	Edit this requi		J
	Delete this rec	+	
	Reassign this	requirement	

3 Click on the "Credits" field to adjust the credits.

ACCT - Accounting (ACCT) 🗸	Requirement type Course
ACTE Adult/Counselor/Tech 🗸	Critical
ADED - Adult Education (A \checkmark	AOLL 502
ADOL Adult/Organztni Lear 🗸	Credits 16.0
AERO - Aerospace Studies ($$	Minimum grade
AFST - Africana Studies (AF 🗸	Minimum grade
AG - Agric Science/Technol 🗸	
AGE - Agricultural Engineeri 🗸	

Type the correct credit amount.

5 Click "SAVE"	

Deleting a Course

	+		+	
:	AOLL 577 Credits: 3.0	:	AOLL 510 Credits: 3.0	:
		P		D
	AOLL 502 Credits: 2.0	(:)	AOLL 583 Credits: 3.0	:
				D
	+		+	

G	Ģ	
	AOLL 502 Credits: More information	AOLL 583 Credits: 3.0
		C
	Edit this requirement	+
	Delete this requirement	T
	Reassign this requirement	

3 Confirm the deletion by clicking "DELETE REQUIREMENT"

AOLL 577 Credits: 3.0	:	AOLL 510 Credits: 3.0	:	AOLL 573 Credits: 3.0
			×	
Jelete this requirement?	CANCEL			
+		+		

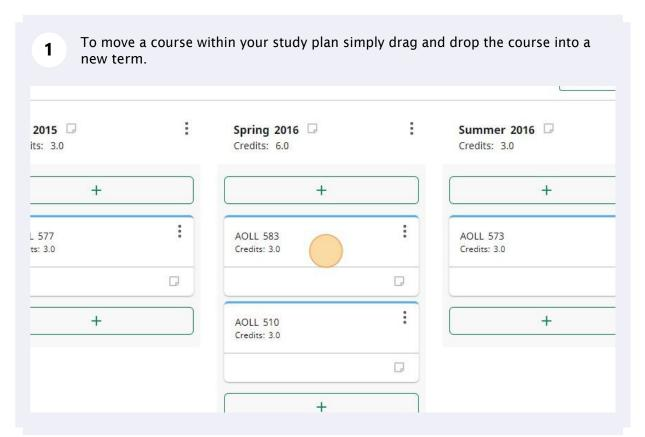
Adding a Course

1 You can add courses to an existing plan using the same methods as used in creating a plan.

2 Add a course by clicking on the green + within a term, or using the Requirements menu in the sidebar.

+		+		+
	:	AOLL 577 Credits: 3.0	:	AOLL 510 Credits: 3.0
	G			
+				AOLL 583 Credits: 3.0
		Add requirer	nents	
				+

Moving a Course to a different Term



2 A single course can also be moved to a new term by clicking on the 3-dot menu next to the course. This method is more helpful if you have a study plan with multiple terms that aren't all within view.

			ADD	TERM ×
:	Spring 2017 🗔 Credits: 9.0	:	Fall 2022 Credits: 3.0	:
	+		+	
:	AOLL 560 Credits: 3.0	:	AOLL 570 Credits: 3.0	(1)
D				
	AOLL 574 Credits: 3.0	:	+	
		G		

AOLL 9 Credits: Delete this requirement Reassign this requirement +	AOLL S Credits:		
AOLL 5 Credits: Delete this requirement Reassign this requirement		More information	
Credits: Delete this requirement Reassign this requirement			
+		Reassign this requirement	
		+	

4 Click the drop-down arrow in the Reassign Requirement pop-up.

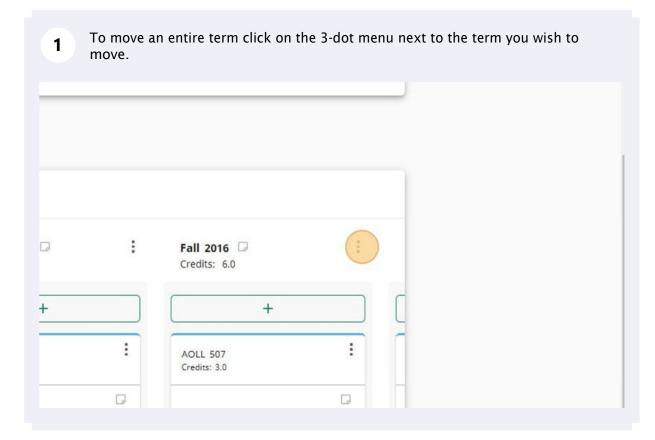
) +	+		+		+	
AOLL 583 Credits: 3.0	AOLL 573 Credits: 3.0	:	AOLL 560 Credits: 3.0	:	AOLL 570 Credits: 3.0	:
		D		D		
Reassign Requirement		j	×	:	+	
Reassign to which term?						
Select term *				0		
		CANCEL	REASSIGN +			

Click on the term you want to move the course to. Only the terms that exist in your study plan will be listed.

······································	D
Reassign to which term?	:
Summer 2014	
Summer 2015	
Fall 2015	+
Spring 2016	
Summer 2016	
Spring 2017	

6 Click "REASSIGN"		
	×	
	~	
_	CANCEL	+

Editing Terms



2 c	lick "Reas	sign this term"			
	:	Fall 2016 -		L	
			More information		
		Ĺ	Delete this term		
	:	AOLL 507 Credits: 3.0	Reassign this		
	G		Q		
		AOLL 570 Credits: 3.0	:		
			D		

Click on the drop-down arrow in the pop-up menu.

7/13/2022 Save as copy Create block	
< >	
Reassign Term	×
Reassign to which term?	+
Select term *	
V HOLL STU	CANCEL REASSIGN
Credits: 3.0 □	Credits: 3.0
× +	+
v	

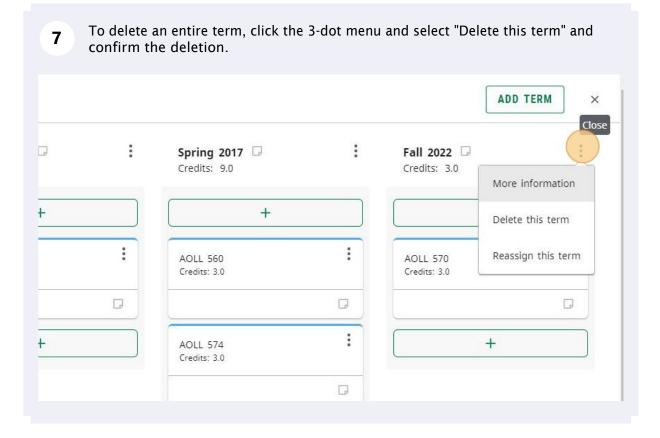
Sprii	ing 2019			
Sum	nmer 2019		:	
all	2019	1		
Sprii	ing 2020	+		
Sum	nmer 2020			
Fall	2020		:	
Spri	ing 2021			
Sum	nmer 2021	<u> </u>	:	
Fall	2021			
Spri	ing 2022	_		
Sum	nmer 2022	+		
	2022			
Sprin	ing 2023			
Sum	nmer 2023			
Fall	2023			

5 Click "REASSIGN"

	×		
			C
		+	
		1	
	~		
CANCEL	REASSIGN		
GANGEE			E C
T	AULL S/U		
	Credits: 3.0		
-			
			C
		+	
2			

6 The term will now appear in your study plan with the new term and will be re-ordered automatically. All courses within the term will move with it.

			ADD	TERM
:	Spring 2017 📮 Credits: 9.0	:	Fall 2022 🕞 Credits: 3.0	(
	+		+	
:	AOLL 560 Credits: 3.0	:	AOLL 570 Credits: 3.0	:
D		D		
	AOLL 574 Credits: 3.0	:	+	
		D		



Adding Notes



1 Click the note icon to open up the notes pop-up. You can add multiple notes to items.

				CI
:	Spring 2017 🗔 Credits: 9.0	:	Fall 2022 Credits: View notes	:
	+		+	
:	AOLL 560 Credits: 3.0	:	AOLL 507 Credits: 3.0	:
D				
	AOLL 574 Credits: 3.0	:	+	

2 Click on the "Add A New Note" button to add a note to an item.

Spring 2016 🕞 Credits: 6.0	:	Summer 2016 🕞 Credits: 3.0	:	Spring 2017 🕞 Credits: 9.0	÷	Fall 2022 🕞 Credits: 3.0	Close
+		+		+		+	
AOLL 583 Credits: 3.0	:	AOLL 573 Credits: 3.0	:	AOLL 560 Credits: 3.0	:	AOLL 507 Credits: 3.0	:
	₽						
AOLL 510	:	+		AOLL 574	:	+	
rm Notes				×			
			ADD A				