
COLLEGE OF ENGINEERING

CASCADED PLAN 2017-25

A Focus through Waypoint 1 - July 2019









0000000000000

University of Idaho College of Engineering

The University of Idaho College of Engineering (ENGR) has provided exceptional learning and research opportunities

for students from Idaho and around the world for more than 125 years. The college has six academic departments and offers undergraduate and graduate degree programs in Biological Engineering, Chemical Engineering, Civil and Environmental Engineering, Computer Engineering, Computer Science, Electrical Engineering, Materials Science Engineering, and Mechanical Engineering. We offer graduate only degrees in Engineering Management, Geological Engineering, Nuclear Engineering, and Technology Management and a bachelor's only degree in Industrial Technology. Additionally, we provide a variety of certificate programs in focused areas of study. In the fall semester of 2016 the college enrolled 1,872 students including 1,518 undergraduate 354 graduate students. The college has 100 faculty and 65 staff dedicated to our mission that are located state-wide at centers in Boise, Coeur d' Alene, Idaho Falls, and on the main campus in Moscow, Idaho.

Larry Stauffer
Dean, College of Engineering
University of Idaho

OUR MISSION

Our mission is to prepare students for global professional practice, for admission to advanced degree programs, for leadership in their public and private lives, and for lifelong learning in their chosen professions. We promote discovery, development, and dissemination of knowledge through excellence in research, and provide quality academic courses and continuing education to enhance the capability of practicing professionals. Through our scholarly activity, we have the responsibility to be a major contributor to our state, region, and nation's economic and technology base, while contributing to the body of knowledge for an array of research topics.

OUR VISION

Our vision is to be a destination engineering program known for an exceptional student experience, research with impact, inclusive culture, and meaningful outreach that advances Idaho and beyond.

APPROACH

This Cascaded Plan of the College of Engineering describes our part in enabling the University of Idaho to fulfill its aspirations outlined in its 2016-2025 Strategic Plan. With the full scope of the UI Strategic Plan in mind, our Cascaded Plan is focused on the first few years. Furthermore, we are focused on Goals 3 and 4 of the UI Strategic Plan, specifically to grow our enrollments, increase student success, and create a more inclusive and rewarding college community. While we participate in all four goals of the UI Strategic Plan we will focus on those objectives where we can make the biggest impacts. For each goal we present tactics that we will employ with success measured against the metrics for each goal. For this first period, performance tactics were selected

that require minimal new resources yet will produce immediate impact for Goals 3 and 4 as well as prepare us for results for Goals 1 and 2. At Waypoint 1 (July 2019) we will undergo a major assessment of our progress and adjust our tactics to manage our improvement for Goals 3 and 4 and focus on significant impact for Goals 1 and 2. This approach will enable us to be successful for Waypoint 2 (July 2022) as well.

Our Cascaded Plan was developed over the course of seven months through a processes of surveys, meetings, and planning sessions involving many stakeholders from our departments and advisory boards. It evolved through a planned effort between Dean Larry Stauffer and members of the college Cascaded Planning Committee.

APPRECIATION

The college would like to express its appreciation to the members of the Cascaded Planning Committee for the many hours of effort to solicit input and feedback from stakeholders and research ideas to develop this College of Engineering Cascaded Plan.

College of Engineering Cascaded Planning Committee

Larry Stauffer Dean, College of Engineering

D. Eric Aston Chair, Chemical and Materials Engineering


Steve Beyerlein Chair, Mechanical Engineering

Patricia Colberg Chair, Civil Engineering

Mohsen Guizani Chair, Electrical and Computer Engineering

Joe Law Associate Dean for Undergraduates

Maria Pregitzer Director of Student Services
Ching-An Peng Chair, Biological Engineering
Vivek Utgikar Associate Dean for Research
Barry Willis Associate Dean for Outreach





In concert with the UI Strategic Plan, our college will use metrics to guide our efforts and tactic prioritization. Our list of metrics includes two of the university's priority metrics—terminal degrees and enrollment—and others that are more unique to our own role. While there are many metrics we could track, we decided to stay focused on a minimal number through 2025.

	UI College of Engineering Strategic Plan - Goal 1 Innovate											
UI Performance Measures	ENGR Proposed Performance Measures	UI Baseline 2014- 15	ENGR Baseline 2014-15	Baseline ENGR%	UI Final Goal 2025	UI % Increase	ENGR Goal 2025	ENGR % Increase	Final ENGR %	Notes		
Terminal degrees in given field (PhD, MFA, etc)	Number of PhD degrees awarded as reported by Institutional Effectiveness and Accreditation.	275	18	6.5%	425	55%	36	100%	8.5%	Faculty and staff want the same or greater increase; Carnegie R1 target will need STEM PhD graduates to double.		
Research Expenditures (\$-million)	Research expenditures based on EIPRS data. Only funding run through the ENGR office is reported; not including funding of ENGR faculty processed through other offices. Millions \$.	\$95	\$10.1	10.6%	\$160	68%	\$20	100%	12.5%	Faculty and staff want a greater increase than university; Carnegie R1 target will need expenditures to double.		



	UI College of Engineering Strategic Plan - Goal 2 Engage											
UI Performance Measures	ENGR Proposed Performance Measures	UI Baseline 2014-15	ENGR Baseline 2014-15	Baseline ENGR%	UI Final Goal 2025	UI % Increase	ENGR Goal 2025	ENGR % Increase	Final ENGR %	Notes		
Number of External Organization Contacts	Number of External Organization Contacts: Defined as the number of External Stakeholder Organizations contributing projects for Senior Design and employees taking courses through our Engineering Outreach program.	Not specifically measured	\$250,000	N/A	Not specifically measured	N/A	\$500,000	100%	N/A	UI does not measure this specific metric. However, the UISP promotes Extension Contacts and calling for a 13% increase. We will measure External Contacts in terms of financial commitment and seek to double it.		
Alumni Participation Rate	ENGR Alumni Participation Rate: What percentage of our alumni contribute financially to the college?	9%	6.5%	70%	15%	63%	15%	130%	N/A	Faculty and staff want an alumni contribution rate to match that of the rest of the UI; therefore we will more than double our rate.		

	UI College of Engineering Strategic Plan - Goal 3 Transform											
UI Performance Measures	ENGR Proposed Performance Measures	UI Baseline 2014-15	ENGR Baseline 2014-15	Baseline ENGR%	UI Final Goal 2025	UI % Increase	ENGR Goal 2025	ENGR % Increase	Final ENGR %	Notes		
Enrollment	Enrollment from the data set used in reporting headcounts to the SBOE, IPEDS, and the Common Data Set as of census date.	11,372	1,760	15.5%	17,000	50%	2,600	50%	15.3%	Faculty and staff want the college enrollment to grow the same as the UI.		
Graduates (All degrees)	Number of graduates from the annual data used to report for IPEDS and the Common Data set for the most recent year and includes certificates.	4,628	331	7.2%	6,500	40%	497	50%	7.6%	Faculty and staff want the number of college graduates to grow at a somewhat greater rate than that of the UI.		

		UI College of Engineering Strategic Plan - Goal 4 Cultivate									
UI Performance Measures	ENGR Proposed Performance Measures	UI Baseline 2014-15	ENGR Baseline 2014-15	Baseline ENGR%	UI Final Goal 2025	UI % Increase	ENGR Goal 2025	ENGR % Increase	Final ENGR %	Notes	
	Number of women students.	N/A	195	N/A	N/A	N/A	572	293%	N/A	Triple the number of women students of an enrollment that grows 50%. In terms of the proportion of women students, increasing from 11.1% of student population to 22%	
	Number of international students.	766	216	28.2%	2,000	261%	648	300%	32%	Growth of international students slightly greater than UI growth as the ENGR has more desirability among international students.	
	Percentage of women in faculty positions in the College of Engineering.	N/A	8%	N/A	N/A	N/A	15%	88%	N/A	Assume 25 additional faculty positions.	



Scholarly and creative work with impact

Goal 1:

The College of Engineering will produce scholarly and creative products of the highest quality and scope, resulting in significant positive impact for the region and the world.

Objective A: Build a culture of collaboration that increases scholarly and creative productivity through interdisciplinary, regional, national and global partnerships.

Objective B: Create, validate and apply knowledge through the co-production of scholarly and creative works by students, staff, faculty and diverse external partners.

Objective C: Grow reputation by increasing the range, number, type and size of external awards, exhibitions, publications, presentations, performances, contracts, commissions and grants.

ENGR will support the university's Goal 1, the university aspiration to achieve the Carnegie Highest Research classification from its current Carnegie Higher Research listing, by conducting cutting-edge research and facilitating interdisciplinary research. In line with UI projected metrics, ENGR will increase extramural funded research and the number of Ph.D. graduates.



Primary Tactics to achieve increased number of PhD graduates and research expenditures:

- 1. Adopt best practices for attracting top quality graduate students (e.g., bridge funding, fellowships, and TA support).
- 2. Expand proposal preparation support including a grant writer.
- Seek diversified funding resource streams (e.g., industrial and national laboratory partnerships).

Additional tactics

- 4. Actively participate in the Navitas¹ program to recruit more international graduate students.
- 5. Actively participate in the UI's signature CAFÉ project to support Agribusiness in Idaho.
- 6. Augment resources for faculty hiring and retention (e.g., endowed or joint positions).
- 7. Recruit theme-based research faculty and postdoctoral associates across academic units.

NOTES:

¹ Navitas and the UI signed an agreement to establish a pathway program for international students starting Fall 2017.

WAYPOINT 1 | Goal 1: INNOVATE

Primary Tactic Number	Selected Performance Measure	ENGR Baseline Value	July 2017	July 2018	July 2019
1, 4	Terminal Degrees (Ph.D.)	18	19	20	21
2, 3, 5, 6, 7	Research Expenditures	10.1	11.2	12.6	14.7



Outreach that inspires innovation and culture

Goal 2:

The College of Engineering will suggest and influence change that addresses societal needs and global issues, and advances economic development and culture.


Objective A: Inventory and continuously assess engagement programs and select new opportunities and methods that provide solutions for societal or global issues, support economic drivers and/or promote the advancement of culture.

Objective B: Engage individuals (alumni, friends, stakeholders and collaborators), businesses, industry, agencies and communities in meaningful and beneficial ways that support the University of Idaho's mission.

External Organization Contacts and Alumni Participation

Engagement is important for UI branding amongst organizations that hire our students, sponsor our students within the Engineering Outreach distance learning program, support our events (Career Fairs, Women in Engineering Day, Design EXPO, etc.), support our capstone design projects, support our competition project teams, and contribute to corporate endowments. In 2016, stakeholders invested \$250,000 in these endeavors. By 2025 we intend to double these two-way partnerships, especially those surrounding our student educational experience.

The alumni participation rate at the UI overall is 9%. Yet the participation rate of alumni of the College of Engineering was only 6.5% in 2015. Faculty and staff aspire that we have the same rate of participation as the rest of the university. Set to increase to 15% by 2025, we aspire to the same which will call for a 130% increase. Pursuing this goal will also help augment the upcoming UI capital campaign. Through careful planning, staffing, and participation we will improve this rate.





Primary tactics to achieve external organization contacts and alumni participation rates:

- Mobilize ENGR and department advisory boards to reach out to other alumni, encouraging greater participation in supporting and celebrating student achievement.
- 2. Seek more robust industry funding for capstone design projects.
- Partner with organizations to upgrade lab/shop equipment including in-kind contributions as well as cash donations.
- Expand the number of sponsors for ENGR educational outreach events such as the Annual Engineering Design EXPO and Women in Engineering Day.

Additional tactics

- Add another Development staff and assign them responsibility for different departments with more department chair participation.
- 6. Seek funding to expand our ENGR career liaison to be full-time within our college.
- Better integrate alumni and development databases for use by department chairs and nondevelopment staff.

WAYPOINT 1 | Goal 2: ENGAGE

Primary Tactic Number	Selected Performance Measure	ENGR Baseline Value	July 2017	July 2018	July 2019	Comments
1, 4, 6	External Contacts	\$250K	\$280K	\$310K	\$340K	Growth each year would allow us to increase Engineering Design Expo as well as pre-college outreach, make lab/shop improvement, and increase technological complexity and the cost of parts that can be purchased within capstone projects as well as expand the number of trained mentors available to oversee fabrication activities.
2, 3, 5, 7	Alumni Participation	6.5%	7.5%	8%	9%	Growth each year should translate into ~75 new alumni donors each year



Educational Experience that improves lives

Goal 3:

The
College of
Engineering
will increase
our
educational
impact.

Objective A: Provide greater access to educational opportunities to meet the evolving needs of society.

Objective B: Foster educational excellence via curricular innovation and evolution.

Increase Enrollment and Number of Graduates
The UI desires to increase enrollment by 50%
from a baseline of 11,372 students to 17,000
by the year 2025. ENGR will participate in this
growth in a significant way. Based on the results
of a survey of ENGR faculty and staff, ENGR will
match the university's desire of 50% growth to
2,600 bachelor, master, and doctoral students
by 2025. In order to achieve this growth we
must employ new tactics to increase the rate of
growth from the current annual rate. As this goal
is the primary focus of Waypoint 1 the majority
of the tactics we are employing are targeted
at success in this area. Most of our tactics are
focused on recruiting new students to the UI.

Increasing the number of graduates from ENGR is highly correlated to enrollment growth yet we can make even more progress by increasing our retention. Our college is in a situation where we can have relatively little impact on first year retention but are highly dependent on the success of faculty in the UI College of Science and College of Letters Arts and Social Science in the classroom so must focus our efforts on student success outside of the classroom.

To increase our enrollments and graduates there are tactics that will have an immediate impact (such as tactics 1 and 4) and other tactics that will take years to realize significant results. In the latter case we will take some actions now (such as tactics 5 and 9) in preparation for results for Waypoint 2.

Primary tactics to achieve the enrollment growth and number of graduates:

- Begin the planning and fundraising process for improvements to modernize our laboratory facilities and to add new classrooms (including large video enabled classrooms), laboratories, and offices to accommodate upcoming growth.
- Develop and execute a comprehensive marketing plan that highlights our unique strengths and program characteristics for improving recruitment of undergraduate and graduate students.
- Facilitate an initiative to targeted community colleges for the transfer of students into ENGR.
- 4. Expand the impact of the Engineering Outreach (EO) distance learning program by offering more summer courses, undergraduate courses, complete graduate degrees in key areas, and utilizing EO resources in support of oncampus course delivery





- 5. Expand the student ambassador model to increase recruitment and retention of students in all majors.
- Explore ways to develop and support K-12 pipeline programs to attract new students to the college.
- 7. Develop an initiative to grow targeted scholarships to recruit students.
- 8. Increase the number of international students by actively cooperating/participating in the Navitas program¹ and continued attention to the 3+1 ECE program with WCSU² in China.

Additional tactics

 Assign someone in the CS program in Coeur d' Alene with regional recruiting responsibility for computer science and the college in general, at targeted high schools and community colleges.

- 10. Develop an additional degree program in the computing area to target broader student interest and demand.
- 11. Expand the availability of the Industrial Technology B.S. degree program to Moscow and Coeur d'Alene.
- 12. Partner with the College of Business to achieve more sustainable professional master's degree programs.
- 13. Collaborate with faculty in COS and CLASS on first year retentio efforts.

NOTES:

 1 Navitas and the UI signed an agreement to establish a pathway program for international students starting Fall 2017.

 2 AY 2017-18 will be the fourth year of a partnership with Wenzheng College of Soochow University; we anticipate 15-20 EE students to transfer to the UI for AY 2017-18.

Required Enrollment Growth in ENGR for 2,600 students | Bachelor, Master, Doctorate declared majors only

Year	2015	2016	2017	2018	2019	2020	2021	2022	2023	2024	2025
Enrollment	1760	1805	1877	1952	2050	2173	2303	2418	2515	2591	2617
Growth	baseline	actual	4%	4%	5%	6%	6%	5%	4%	3%	1%

WAYPOINT 1 | Goal 3: TRANSFORM

Primary Tactic Number	Selected Performance Measure	ENGR Baseline Value	July 2017	July 2018	July 2019	Comments
1-4, 5-10	Enrollment	1760	1805	1877	1952	The top priority for Waypoint 1
4, 11-13	Graduates	331	338	344	351	Growth each year should translate into ~75 new alumni donors each year



A valued and diverse community

Goal 4:

The College of
Engineering will foster
an inclusive, diverse
community of students,
faculty, and staff
and improve cohesion
and morale.

Objective A: Build an inclusive, diverse community that welcomes multicultural and international perspectives.


Women and International Students and Women Faculty

In order to increase the diversity of our student body and foster a more inclusive campus community, we need to be more ambitious in our efforts to attract female students and seek to triple the number by 2025. Assuming a concurrent increase in total enrollment of 50%, this will result in a student body that is about 22% female, roughly averaging the percentage of female students currently studying engineering at other public institutions in the United States.

We also recognizes the need to be more successful in our efforts to recruit and retain international students. The College of Engineering intends to triple the number of international students by 2025. Assuming a concurrent increase in total enrollment of 50%, this will result in international students comprising about 32% of the study body in ENGR. We anticipate that many of these students will be enrolled in our graduate programs.

In order for the College of Engineering to better prepare our students for a modern and diverse workplace, it is critical that we make a concerted effort to increase the number of female faculty in the College. The current number of female faculty in both tenure-track and non-tenure track positions totals 9 or about 8% of the total. The national average is 14.5%, with the University of Washington leading the region with almost 23% women. We have not set any specific targets for this goal since it will be largely dependent on enrollment growth that results in the creation of new faculty lines in ENGR. We have, however, determined a number of strategies that will help us be more successful in recruiting and retaining female faculty members when positions become available.





Primary tactics to achieve female and international student enrollments and number of women faculty:

- 1. Increase pre-college exposure to engineering by female high school students.
- 2. Incentivize ENGR student clubs to engage in K-12 outreach.
- Promote recruitment practices that increase the number of women candidates that apply to faculty openings.
- 4. Develop and deploy a diversity plan for the college.

Additional tactics

- Promote student recruitment practices that pay attention to enhancing the diversity of the student body such as a more diversity appealing and gender balanced web presence.
- Collaborate with other colleges and the local community to facilitate employment of faculty partners.
- Encourage departments in ENGR to determine reasons for failed searches, faculty attrition, etc. and track retention rates for all faculty in college.

WAYPOINT 1 | Goal 4: CULTIVATE

Primary Tactic Number	Selected Performance Measure	ENGR Baseline Value	July 2017	July 2018	July 2019	Comments
1, 2, 5	Women Students	195	205	215	225	~40% of enrollment goal reached by 2019
4	International Students	216	231	246	259	~40% of enrollment goal reached by 2019
1, 2, 5	Women Faculty	9	~	~	~	Depends on new positions, replacements














University of Idaho College of Engineering

uidaho.edu/engr/cascade