JOINING VIA COMPUTER OR TABLET

Step One: Click the Zoom link

Click the appropriate session Zoom link. Follow the installation instructions as directed (if you have not used Zoom before).

- Behavioral Health: https://echo.zoom.us/j/5500047588
- COVID-19 Infectious Disease: https://echo.zoom.us/j/9698359240
- Opioid/MAT Waiver Training: https://echo.zoom.us/j/3376194552
- Perinatal Substance Use Disorder: https://echo.zoom.us/j/8333812497

Step Two: Join the Meeting

- *Option 1, Launch Zoom Application:* Click "Open Zoom Meetings" from the browser prompt. If you do not see a prompt, use the link from the "If nothing prompts from browser, click here..." sentence. (See *Join from Browser*.)

| est In S Drive Reorganize Open Zoom Meetings? https://wo.zoom.us wants to | Open Zoom Meetings? | | UI Email |
|---|---|------------|----------|
| \rightarrow | Open Zoom Meetings Cancel | | |
| Lau | nching | | |
| Please click Open Zoom Mee | e tings if you see the system di | alog. | |
| If nothing prompts from browser, click here | e to launch the meeting, or download the application, join from your browser. | & russian. | _ |
| | Nans Sales Support Feedback Blog ations, Inc. All rights reserved. Privacy Policy Terms | | |

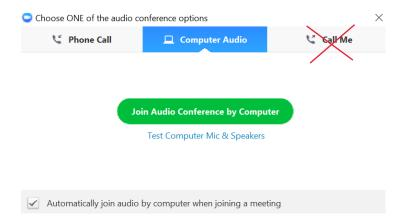
- Option 2, Join from Browser: Click the "join from your browser" link at the bottom of the screen (as seen in the screenshot above). Enter your name, and click "Join."

Please enter your name to join the meeting



Step Three: Connecting Audio

- *Option 1, Join Computer Audio*: Once you join the meeting, a window will appear asking you to "Join Audio by Computer." Click the green "Join Audio by Computer" button.



-*Option 2, Dial into Phone Audio*: You might use phone audio instead of computer audio if your computer does not have speakers or if you are not watching on your computer. Press the "Phone Call" option on the upper left tab to dial into audio via your phone. Dial the meeting's telephone number and follow the prompts to enter the meeting ID. Once prompted, enter the two digit participant ID shown on the screen. (In the example below, the participant ID is 18.) This is critical to sync your audio to your visual. Have you already joined the meeting by phone but didn't enter your participant ID? Click "Phone call" from the audio options tab, and follow the green directions at the top of the box to sync your audio to your visual (by pressing #Participant ID Number#).

| Choose ONE of the audio conference options | × | Choose ONE of the audio confe | rence options | × |
|--|---------|-------------------------------|--|-----------|
| C Phone Call | Call Me | 💙 Phone Call | 💻 Computer Audio | 😋 Call Me |
| | | Already joined | by phone? Enter # 18 # on your | phone. |
| Dial: +1 669 900 6833 +1 646 558 8656 | | Dia | al: +1 669 900 6833 +1 646 558 8656 | |
| Meeting ID: 337 619 4552 | | Meeting II | D: 337 619 4552 | |
| Participant ID: 18 | | Participant II | D: 18 | |
| Done | | | Done | |



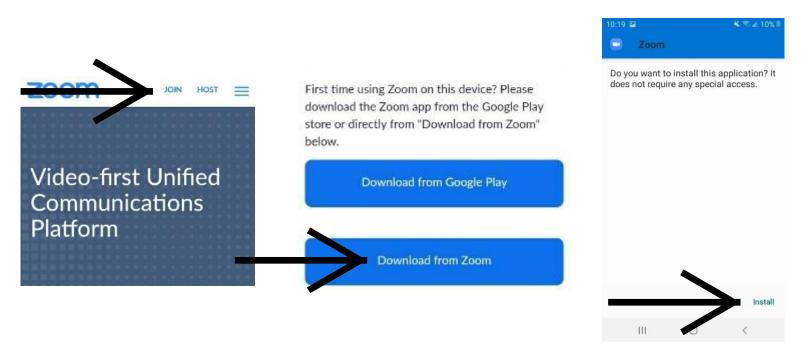
JOINING VIA MOBILE DEVICE

Step One: Download the Zoom Application (Skip to Step 2 on page 4 if you already have the Zoom app)

- Option 1, Download from the App Store: Go to your app store and search for "ZOOM Cloud Meetings." Install the app.



- Option 2, Download from the Browser; Verify in your device settings that you can download apps from the browser. (This may be under Settings > Security > Install Unknown Apps > Browser Name.) Once that setting is allowed, go to Zoom.us. Click "Join" in the top right. You will be given an option to download the app from your app store or directly from Zoom. Click "Download from Zoom." Accept any acknowledgments that may appear throughout the download process. After the app has downloaded, you may be asked to install it. If so, click "Install."





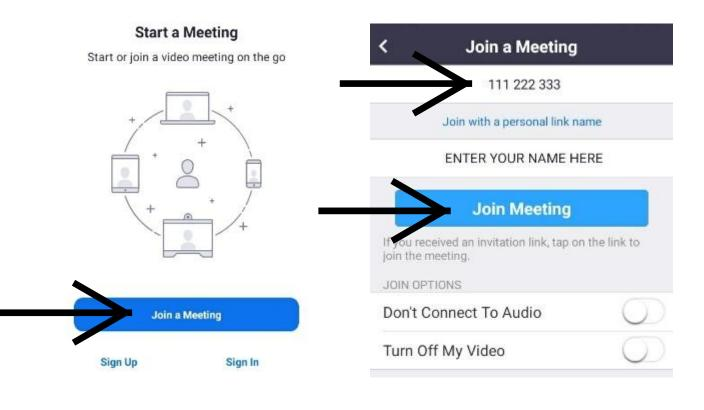
Step Two: Join the Meeting

- *Option 1, Click the Meeting Link*: From your email announcement, calendar invite, or text reminder, click the meeting hyperlink. You may receive an "Open with" prompt. If you do, choose the Zoom option. Enter your name and click OK.

| Open with many s | March 19, 2020 | Please enter your na | me |
|------------------|------------------|----------------------|----|
| Zoom | Camsung Internet | Your Name | |
| Just once | Always | Cancel | ок |
| III | 0 < | | |

- *Option 2, Enter the Meeting ID*: Open the Zoom app. Click the blue "Join a Meeting" button. On the next screen, enter the 10 digit meeting ID (Meeting IDs below.) in the first box and your name in the second box. Click "Join Meeting."

- Behavioral Health: 550-004-7588
- COVID-19: 969-835-9240
- Opioid/MAT Waiver Training: 337-619-4552
- Perinatal Substance Use Disorder: 833-381-2497





ECHO SESSION CONNECTION INFORMATION

Behavioral Health in Primary Care

Meeting ID: 550 004 7588

Zoom from PC, Mac, iOS or Android: https://echo.zoom.us/i/5500047588

Phone Only: 646-558-8656

Video Conferencing System: 162.255.37.11

COVID-19

Meeting ID: 969 835 9240

Zoom from PC, Mac, iOS or Android: https://echo.zoom.us/j/9698359240

Phone Only: 253-215-8782

Video Conferencing System: 162.255.37.11

Opioid Addiction and Treatment

Meeting ID: 337 619 4552

Zoom from PC, Mac, iOS or Android: <u>https://echo.zoom.us/j/3376194552</u>

Phone Only: 646-558-8656

Video Conferencing System: 162.255.37.11

Perinatal Substance Use Disorder

Meeting ID: 833 381 2497

Zoom from PC, Mac, iOS or Android: https://echo.zoom.us/j/8333812497

Phone Only: 669-900-6833

Video Conferencing System: 162.255.37.11

