

## National Dairy Conference Application 4-H Online Instructions (4-H Members and Chaperones)

National 4-H Dairy Conference is held in Madison, Wisconsin, typically the last week of September or first week of October. It is a great opportunity to share your enthusiasm for the dairy industry with youth and adults from all over the United States and Canada.

## **Eligibility**

- A 4-H member must be currently enrolled in at least the third year of the 4-H Dairy or Dairy Foods Project.
- Applicants must be 15 and not over 19 years of age on January 1 of the year they will attend the conference.
- An applicant may not have previously attended the National 4-H Dairy Conference.
- Those attending the conference must be capable and willing to share information learned upon return home.
- Applicants should have an interest in the production, marketing, processing and use of dairy products.
- Applicants should have an outstanding record of 4-H Dairy/Dairy Foods accomplishments.

**To Apply:** 4-H Members must be enrolled and in active status in 4-H for the current program year to apply for the National Dairy Conference. Chaperones must be certified volunteers (completed a successful background check and the Protecting Minors training) and in "active" status in 4-H.

To enroll as a 4-H Member or a Certified Volunteer, follow these steps:

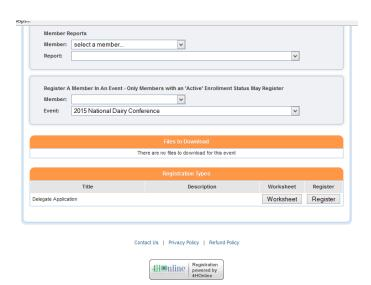
- 1. Log on to 4-H Online at <a href="https://idaho.4honline.com">https://idaho.4honline.com</a>
- Complete your re-enrollment for the current year and pay your county's enrollment fee.
  \*\*Please Note: Certifying as a Volunteer can take 2-3 weeks, so please enroll early so that you have plenty of time to register for the event.\*\*
- 3. After a county 4-H staff member has approved your enrollment and your status is "active", you may begin the event registration process.



To apply for the National Dairy Conference, please follow these steps:

4. Log on to 4-H Online at: <a href="https://idaho.4honline.com">https://idaho.4honline.com</a>. Select "Continue to Family".

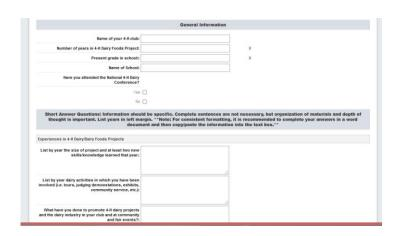




- Select "Register A Member In An Event". Select your name. Select National Dairy Conference Application.
- Select "Files to Download": If there are any relevant documents that go along with this event, they will be posted in this section for you to download.
- 7. Registration Type: Select "Register" to begin the registration.



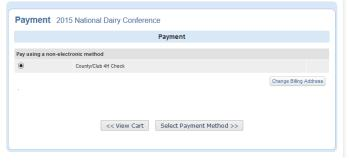
- 8. Complete the online Application form for the National Dairy Conference.
- 9. After form is completed, select "Continue" to proceed.





10. Select "Checkout" to proceed to the next page.

11. There isn't a fee for this application. It will automatically default to the County/Club 4-H Check. Click "Select Payment Method" to continue.







12. Review Order: On this page, you can print your Entry form for your records if you choose. The county and state offices will have a digital record. To finalize your registration, "Check" the agreement statement and select "Confirm Order".